

ORANGE COUNTY FIRE AUTHORITY

AGENDA

Pursuant to the Brown Act, this meeting also constitutes a meeting of the Board of Directors.

EXECUTIVE COMMITTEE REGULAR MEETING Thursday, October 16, 2014 6:00 P.M.

Regional Fire Operations and Training Center Board Room 1 Fire Authority Road Irvine, CA 92602

This Agenda contains a brief general description of each item to be considered. Except as otherwise provided by law, no action or discussion shall be taken on any item not appearing on the following Agenda. Unless legally privileged, all supporting documents, including staff reports, and any writings or documents provided to a majority of the Executive Committee after the posting of this agenda are available for review at the Orange County Fire Authority Regional Fire Operations & Training Center, 1 Fire Authority Road, Irvine, CA 92602 or you may contact Sherry A.F. Wentz, Clerk of the Authority, at (714) 573-6040 Monday through Thursday, and every other Friday from 8 a.m. to 5 p.m. and available online at http://www.ocfa.org

If you wish to speak before the Fire Authority Executive Committee, please complete a Speaker Form identifying which item(s) you wish to address. Please return the completed form to the Clerk of the Authority prior to being heard before the Committee. Speaker Forms are available at the counters of both entryways of the Board Room.

In compliance with the Americans with Disabilities Act, if you need special assistance to participate in this meeting, you should contact the Clerk of the Authority at (714) 573-6040.

CALL TO ORDER

INVOCATION by OCFA Chaplain

PLEDGE OF ALLEGIANCE by Director Swift

ROLL CALL

PRESENTATIONS No items.

PUBLIC COMMENTS

Resolution No. 97-024 established rules of decorum for public meetings held by the Orange County Fire Authority. Resolution No. 97-024 is available from the Clerk of the Authority.

Any member of the public may address the Committee on items within the Committee's subject matter jurisdiction but which are not listed on this agenda during PUBLIC COMMENTS. However, no action may be taken on matters that are not part of the posted agenda. We request comments made on the agenda be made at the time the item is considered and that comments be limited to three minutes per person. Please address your comments to the Committee as a whole, and do not engage in dialogue with individual Committee Members, Authority staff, or members of the audience.

The Agenda and Minutes are now available through the Internet at www.ocfa.org. You can access upcoming agendas on the Monday before the meeting. The minutes are the official record of the meeting and are scheduled for approval at the next regular Executive Committee meeting.

REPORT FROM THE BUDGET AND FINANCE COMMITTEE CHAIR

REPORT FROM THE HUMAN RESOURCES COMMITTEE CHAIR

MINUTES

1. Minutes from the September 18, 2014, Regular Executive Committee Meeting Submitted by: Sherry Wentz, Clerk of the Authority

Recommended Action: Approve as submitted.

CONSENT CALENDAR

All matters on the consent calendar are considered routine and are to be approved with one motion unless a Committee Member or a member of the public requests separate action on a specific item.

2. Monthly Investment Report Submitted by: Patricia Jakubiak, Treasurer

> <u>Recommended Action</u>: Receive and file the report.

3. Internal Control Review on Request for Proposal Process Submitted by: Lori Zeller, Assistant Chief/Business Services Department

Recommended Action:

Direct staff to implement the Auditor's recommendations as stated under OCFA management responses in the report.

4. Blanket Order Contract Increase and Renewal – Toner Cartridges Submitted by: Lori Zeller, Assistant Chief/Business Services Department

Recommended Action:

Approve and authorize the Purchasing Manager to extend the Staples Technology Blanket Order contract (B01377) for up to two additional years for a not to exceed amount of \$125,000 annually.

5. Purchase Order Increase - Printing Services Submitted by: Brian Stephens, Assistant Chief/Support Services Department

Recommended Action:

Approve and authorize the Purchasing Manager to increase P0008460 to Pioneer Business Forms, Inc. to \$4,767.12 for printing of the radio channel guide books.

6. Blanket Order Renewals – Orange County Fire Incident Reporting System, Fire/EMS/CAD Analysis and Planning Software, Web Conferencing and Training Services, Pager Repairs, and Audio/Visual Equipment Rental Submitted by: Brian Stephens, Assistant Chief/Support Services Department

Recommended Action:

Approve and authorize the Purchasing Manager to renew and adjust Blanket Orders for sole source vendors ZOLL Data Systems, Inc., and Deccan International, and for preferred vendors Citrix Online, Leavitt Communications, and GMF Sound.

7. Award of Contract for Request for Proposal No. MD1935 – Communication Equipment Installation Services

Submitted by: Brian Stephens, Assistant Chief/Support Services Department

Recommended Actions:

- 1. Approve and authorize the Purchasing Manager to establish a Blanket Order contract with 911 Vehicle for a three year contract period for a not to exceed amount of \$959,300.
- 2. At the beginning of year two and three, authorize the Purchasing Manager to increase the contract for up to 2% of the remaining contract balance, not to exceed the Consumer Price Index.
- 8. Approval to Issue Payment for the Orange County Fire Authority's 2014/15 Portion of the Partnership Costs for the 800MHz Countywide Coordinated Communications System (CCCS) Next Generation Upgrade Project Submitted by: Brian Stephens, Assistant Chief/Support Services Department

Recommended Action:

Approve and authorize the Purchasing Manager to issue a Purchase Order to the County of Orange Treasurer–Tax Collector for the amount not to exceed \$261,014 for the 2014/15 payment of OCFA's portion of the Partnership costs for the 800MHz CCCS Next Generation upgrade project.

9. Contract Increase and Extension - Professional Labor Negotiation Services <u>Submitted by: Jeremy Hammond, Human Resources Director</u>

Recommended Action:

- 1. Approve and authorize the Purchasing Manager to increase the value of the Professional Services Agreement with Peter Brown, of Liebert Cassidy Whitmore, by \$100,000 and extend the term through December 31, 2015.
- 2. Direct staff to submit a request to the Board of Directors with the FY 2014/15 Mid-Year Budget Adjustments to increase General Fund (Fund 121) appropriations by \$100,000 for professional labor negotiation services.

END OF CONSENT CALENDAR

DISCUSSION CALENDAR No items.

REPORTS

No items.

COMMITTEE MEMBER COMMENTS

CLOSED SESSION

No items.

ADJOURNMENT – The next regular meeting of the Executive Committee is scheduled for Thursday, November 20*, 2014, at 6:00 p.m.

AFFIDAVIT OF POSTING

I hereby certify under penalty of perjury under the laws of the State of California, that the foregoing Agenda was posted in the lobby and front gate public display case of the Orange County Fire Authority, Regional Training and Operations Center, 1 Fire Authority Road, Irvine, CA, not less than 72 hours prior to the meeting. Dated this 9th day of October 2014.

Sherry A.F. Wentz, CMC Clerk of the Authority

UPCOMING MEETINGS:

Claims Settlement Committee Meeting	Thursday, October 23, 2014, 5:30 p.m.
Board of Directors Meeting	Thursday, October 23, 2014, 6:00 p.m.
Human Resources Committee Meeting	Tuesday, November 4, 2014, 12:00 noon
Budget and Finance Committee Meeting	Wednesday, November 5**, 2014, 12:00 noon

*=Due to upcoming holiday, this meeting's agenda business will be included on the Board of Director's Agenda. **=This meeting to be move forward by a week, due to the upcoming holiday.

AGENDA ITEM NO. 1

MINUTES ORANGE COUNTY FIRE AUTHORITY

Executive Committee Regular Meeting Thursday, September 18, 2014 6:00 P.M.

Regional Fire Operations and Training Center Board Room 1 Fire Authority Road

Irvine, CA 92602

CALL TO ORDER

A regular meeting of the Orange County Fire Authority Executive Committee was called to order on September 18, 2014, at 6:05 p.m. by Chair Murray.

INVOCATION

Chaplain Bob George offered the invocation.

PLEDGE OF ALLEGIANCE

Vice Chair Hernandez led the assembly in the Pledge of Allegiance to our Flag.

ROLL CALL

Present:	Gene Hernandez, Yorba Linda
	Noel Hatch, Laguna Woods
	Jeffrey Lalloway, Irvine
	Jerry McCloskey, Laguna Niguel (BFC Chair Alternate)
	Al Murray, Tustin
	David Shawver, Stanton
	Todd Spitzer, County of Orange
	Beth Swift, Buena Park

Absent:Randal Bressette, Laguna HillsSteven Weinberg, Dana Point

Also present were:

Fire Chief Jeff BowmanGeneral Counsel David KendigDeputy Chief Craig KinoshitaAssistant Chief Lori SmithAssistant Chief Brian StephensAssistant Chief Dave ThomasAssistant Chief Lori ZellerClerk of the Authority Sherry WentzHuman Resources Director Jeremy HammondClerk of the Authority Sherry Wentz

PRESENTATIONS

No items.

PUBLIC COMMENTS (F: 12.02A3)

Chair Murray opened the Public Comments portion of the meeting. Chair Murray closed the Public Comments portion of the meeting without any comments.

REPORT FROM THE BUDGET AND FINANCE COMMITTEE CHAIR (F: 12.02A6)

As Budget and Finance Committee Chair Bressette was unable to be in attendance, Vice Chair McCloskey reported at the September 10, 2014, meeting the Committee received its monthly status update on the Orange County Employees' Retirement System, and voted unanimously to send the Monthly Investment Report and the 4th Quarter Financial Newsletter to the Executive Committee for its approval and to send the Rebudget of FY 2013/14 Uncompleted Projects to the Board of Directors for its approval.

REPORT FROM THE HUMAN RESOURCES COMMITTEE CHAIR (F: 12.02A6)

Human Resources Committee Chair Shawver reported at the September 2, 2014, meeting the Committee received and filed the Fourth Quarter Workers' Compensation Update, discussed and voted unanimously to send the consideration of the Claim Settlement Committee Membership, which requests the Board include the addition of a representative from the Human Resources Committee to participate on the Claims Settlement Committee, to the Board of Directors with the recommendation that the Board approve the item. The Committee also designated the first Tuesday of each month at 12 noon as its regular meeting date/time, and that staff will prepare a staff report for the Board's consideration to amend the Board Rules of Procedure to include this designation.

MINUTES

1. Minutes from the August 21, 2014, Regular Executive Committee Meeting (F: 12.02A2)

On motion of Vice Chair Hernandez and second by Director Hatch, the Executive Committee voted to approve the redlined version of the Minutes from the August 21, 2014, regular Executive Committee meeting. Directors McCloskey and Spitzer noted abstentions.

CONSENT CALENDAR

(Direction Spitzer pulled Agenda Item No. 6 from the Consent Calendar for separate consideration.)

2. Monthly Investment Reports (F: 11.10D2)

On motion of Director Swift and second by Director Shawver, the Committee voted unanimously to receive and file the reports.

3. Fourth Quarter Financial Newsletter – *July 2013 to June 2014* (F: 15.07)

On motion of Director Swift and second by Director Shawver, the Committee voted unanimously to receive and file the report.

4. Contract Amendment Deferral – Communications LAB (F: 17.10C1)

On motion of Director Swift and second by Director Shawver, the Committee voted unanimously to receive and file the report.

5. Annual Contract for Purchase of Fire Hose Invitation for Bid RO1961 (F: 19.09D3)

On motion of Director Swift and second by Director Shawver, the Committee voted unanimously to:

- 1. Approve and authorize the Purchasing Manager to establish the blanket order contract with Allstar Fire for the initial one-year contract period for a not to exceed amount of \$150,000.
- 2. Approve and authorize two additional contract renewal options for a not to exceed amount of \$150,000 per year subject to manufacturer price increases up to four percent annually.

6. Blanket Order Contract Increase and Extension - Radiator Coolant (F:15.09F) (X: 19.09)

Director Spitzer pulled this item from the Consent Calendar for separate consideration to discuss potential cooperative purchase alternatives for radiator coolant and other supplies.

On motion of Director Spitzer and second by Chair Murray, the Committee voted unanimously to approve and authorize the Purchasing Manager to renew the annual blanket order with Ashbury Environmental for OCFA radiator coolant for a term not to exceed one year and an amount not to exceed \$8,500.

7. Blanket Order Extensions - Maintenance and Repair of Apparatus Bay Doors & Security Gates (F: 15.09F) (X: 19.07C)

On motion of Director Swift and second by Director Shawver, the Committee voted unanimously to:

- 1. Approve and authorize the Purchasing Manager to renew the blanket order (B01390-2) with Mako Door, Inc. for up to two years for an amount not to exceed \$95,000 annually.
- 2. Approve and authorize the Purchasing Manager to renew the blanket order (B01391-2) with Action Door, Inc. for up to two years for an amount not to exceed \$65,000 annually.
- 3. Approve and authorize the Purchasing Manager to renew the blanket order (B01392-2) with Southern California Overhead Door for up to two years for an amount not to exceed \$20,000 annually.

8. Approval of Budgeted Purchase of One Compact Track Loader (F: 19.09A)

On motion of Director Swift and second by Director Shawver, the Committee voted unanimously to approve and authorize the Purchasing Manager to issue a purchase order to Quinn Caterpillar for the purchase of one Compact Track Loader and attachments in an amount not to exceed \$137,964.60.

END OF CONSENT CALENDAR

DISCUSSION CALENDAR

9. 120-Day Action Plan (F: 17.10A)

Fire Chief Bowman briefed the Committee on the 120-Day Action Plan's conceptual intent. He noted that there would be a detailed presentation of the Plan to the Board of Directors at its next regular meeting.

A brief discussion ensued regarding the Plan's foundation documents, (Strategic Plan, Management Partners Action Plan, and Standards of Cover), overlapping objectives, succession planning, and solicitation of input.

On motion of Director McCloskey and second by Director Shawver, the Committee voted unanimously to receive and file the report.

10. September Legislative Reports (F: 11.10F1)

Fire Chief Bowman turned to Assistant Chief Stephens to present the report.

Assistant Chief Stephens introduced Legislative Analyst Jay Barkman and OCFA's State Lobbyist John Moffatt, who presented the 2014 End of Session Legislative Activity Report.

Board discussion ensued regarding various bills including AB 2151 (reimbursement of search and rescue costs) and AB 2493 (expansion of redevelopment bond authorization), and the illegal fireworks disposal budget proposal.

On motion of Director Shawver and second by Vice Chair Hernandez, the Committee voted unanimously to direct staff to solicit input and schedule meetings with interested Directors to gather input and return to the November 20, 2014, Executive Committee meeting with a proposed 2015 Legislative Policy & Guidelines for the full Board's adoption in January 2015.

REPORTS (F: 12.02A7)

There were no items to report.

COMMITTEE MEMBER COMMENTS (F: 12.02A4)

Director Lalloway requested a briefing be presented to the Board of Directors regarding OCFA's actions on the recent Silverado Canyon area fire and thanked Battalion Chief Petro and Division Chief McKeown for keeping him informed throughout the incident.

Director McCloskey thanked and noted his appreciation to OCFA staff for the implementation of the Daily Media Reports.

Director Spitzer related his support of OCFA's iNotify application for mobile devices, which is software that tracks resources and provides status on all on-going OCFA incidents. He encouraged Board members to utilize this application. He also requested that the OCFA issue Board members appropriate safety gear to allow Directors site access to active incidents.

Director Shawver noted, with the pending approval of the Board of Directors, the Human Resources Committee's (HRC) has supported Director Hatch as the HRC Chair's designated representative to the Claims Settlement Committee. He encouraged Directors to visit their local fire stations, noting upon his recent visit he felt there was a calm taking place with field personnel due to the recent appointment of Fire Chief Bowman.

Director Hatch complimented Fire Chief Bowman on his "A Fresh Start" internal memo to the organization in which Chief Bowman highlighted his "Four Fs: Faith, Family, Friends, and Fire Department" decision compass.

Minutes OCFA Executive Committee Regular Meeting September 18, 2014 Page - 5 Chair Murray announced his appointment of Director Kelley as a Structural Fire Fund Alternate to the Executive Committee. He thanked OCFA staff for their attendance at the City of Tustin's 9-1-1 Ceremony and OCFA's support in the Silverado Canyon area fire incident.

CLOSED SESSION (F: 12.02A5) No items.

ADJOURNMENT – Chair Murray adjourned the meeting at 7:25 p.m. The next regular meeting of the Executive Committee is scheduled for Thursday, October 16, 2014, at 6:00 p.m.

Sherry A.F. Wentz, CMC Clerk of the Authority

CONSENT CALENDAR - AGENDA ITEM NO. 2 EXECUTIVE COMMITTEE MEETING October 16, 2014

TO: Executive Committee, Orange County Fire Authority

FROM: Patricia Jakubiak, Treasurer

SUBJECT: Monthly Investment Reports

Summary:

This agenda item is submitted to the Committee in compliance with the investment policy of the Orange County Fire Authority and with Government Code Section 53646.

Committee Action:

At its October 8, 2014, meeting, the Budget and Finance Committee reviewed and unanimously recommended approval of this item.

<u>Recommended Action</u>: Receive and file the reports.

Background:

Attached is the final monthly investment report for the month ended August 31, 2014. A preliminary investment report as of September 19, 2014, is also provided as the most complete report that was available at the time this agenda item was prepared.

Impact to Cities/County: Not Applicable.

Fiscal Impact: Not Applicable.

<u>Staff Contact for Further Information</u>: Patricia Jakubiak, Treasurer <u>Triciajakubiak@ocfa.org</u> (714) 573-6301

<u>Attachment:</u> Final Investment Report – August 2014 / Preliminary Report – September 2014

Orange County Fire Authority Monthly Investment Report



Final Report – August 2014

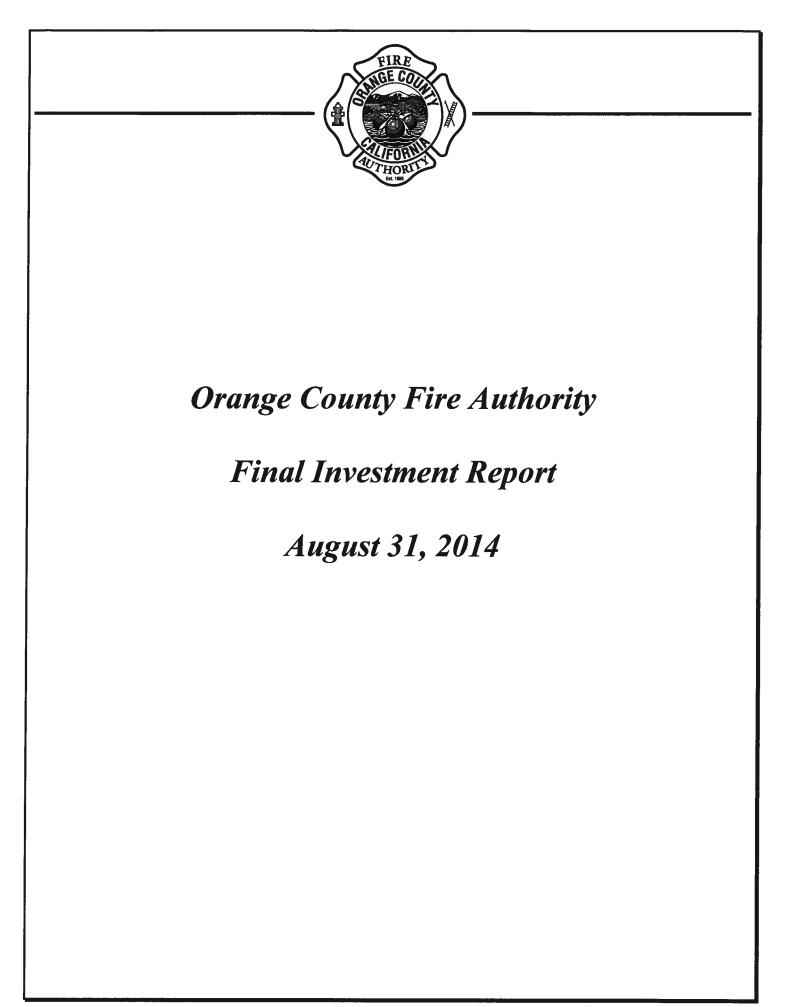
Preliminary Report – September 2014



Monthly Investment Report Table of Contents

Final Investment Report – August 31, 2014	1
Executive Summary	2
Benchmark Comparison	3
Portfolio Size, Yield, & Duration	3
Portfolio Summary	4
Portfolio Details	5
Aging Report	8
Notes to Portfolio Management Report	9
Local Agency Investment Fund	

Preliminary Investment Report – September 19, 2	201412
Portfolio Summary	
Portfolio Details	14
Aging Report	
Notes to Portfolio Management Report	



Treasury & Financial Planning Monthly Investment Report	<u>EXECUTIVE SUMMARY</u> Portfolio Activity & Earnings	During the month of August 2014, the size of the portfolio decreased from \$173.1 million to \$149.5 million. Significant receipts for the month included charges for current services, intergovernmental contract payments and an apportionment of supplemental property taxes totaling \$6.0 million. Significant disbursements for the month included three biweekly payrolls, which were approximately \$9.0 million each with related benefits. Total August cash outflows for operating expenditures amounted to approximately \$30.4 million. The portfolio's balance is expected to decrease slightly further in the following month as there are no major receipts expected for September other than the quarterly cash contract payments.	In August, the portfolio's yield to maturity (365-day equivalent) increased by 4 basis points to 0.29% from the prior month. The effective rate of return rose by 3 basis points to 0.27% for the month and edged up by 1 basis point to 0.25% for the fiscal year to date. The average maturity of the portfolio lengthened by 9 days to 194 days to maturity. Economic News	In August 2014, the U.S. economy continued to grow moderately, although economic activity remained mixed. Employment conditions unexpectedly weakened further in August. There were a total of 142,000 new jobs created for the month, a much weaker payroll growth compared to the prior month and what had been expected. The unemployment rate, however, improved by one basis point to 6.1% from 6.2% previously. Both the manufacturing and non-manufacturing sectors continued to advance in August. Industrial production declined slightly while an increase had been expected. Both the University of Michigan Consumer Sentiment and the Conference Board Consumer Confidence measures rose in August. Retail sales improved and grew as expected in August. Inflation stayed low, and the housing sector continued to improve, but activity remained mixed. On September 17, 2014, at the second day of the Federal Open Market Committee's scheduled meeting, the Committee voted, as expected, to keep the federal funds rate unchanged at a target range of $0 - 0.25\%$. The Committee's outlook on the economy stayed largely unchanged. However, it decided to continue reducing its asset purchase program from \$25 billion to \$15 billion per month beginning in October.
Treasury & Fü		During the month of Aug the month included charge taxes totaling \$6.0 millior million each with related The portfolio's balance is September other than the	In August, the portfolio's effective rate of return ros The average maturity of th	In August 2014, the U.S conditions unexpectedly v payroll growth compared point to 6.1% from 6.2% Industrial production decl and the Conference Board Inflation stayed low, and t day of the Federal Open unchanged at a target rang to continue reducing its as

Monthly Investment Report \$121,225,361 **Prior** Year 0.35% 0.35% 321 0.26% I Year T-Bill: 0.11% **BENCHMARK COMPARISON AS OF AUGUST 31, 2014 PORTFOLIO SIZE, YIELD, & DURATION** \$173,140,893 LAIF: **Prior Month** 0.25% 0.24% 185 OCFA Portfolio: 0.27% **Current** Month \$149,519,487 0.29% 0.27% 194 Treasury & Financial Planning 3 Month T-Bill: 0.03% 6 Month T-Bill: 0.05% Yield to Maturity (365 day) Effective Rate of Return Days to Maturity Book Value-

County Fire Authority 1 Fire Authority Road ne, Irvine, CA 92602 (714)573-6301		YTM/C 365 Equiv.	0.001	0.112	0.675	0.062	0.260	0.285	4 - 10-4 - 10-4 - 10-4 - 1-4 - 1-4	0.000	0.285					t thirty		
Orange County Fire Authority 1 Fire Authority Road Irvine, Irvine, CA 92602 (714)573-6301		YTM/C 360 Equiv.	0.001	0.110	0.666	0.062	0.256	0.281		0.00	0.281					e on January 1 nts for the next		
o		Days to Maturity	-	39	673	99	-	194		-	194					to be effective ure requiremen		
		Term	-	101	1,285	139	-	375		-	375					rd of Directors eted expendit		
		% of Portfolio	7.21	6.04	25.72	27.50	33.54	100.00%								ed by the Boal to meet budg		
RE AUTHORITY agement mmary 2014	(See Note 2 on page 9)	Book Value	10,750,840.85	8,998,927.50	38,338,731.01	40,994,444.17	50,000,000.00	149,082,943.53		530,710.29	149,613,653.82	te	53	36	0.25%	investment policy adopt d revenues are available	\$ 149,613,653.82 \$ (94,166.47) \$ 149,519,487.35	
ORANGE COUNTY FIRE AUTHORITY Portfolio Management Portfolio Summary August 31, 2014	(See Note 1 on page 9)	Market Value	10,750,840.85	8,998,470.00	38,271,020.00	40,996,670.00	50,014,937.50	149,031,938.35		530,710.29	149,562,648.64	Fiscal Year To Date	71,388.53	168,008,381.36	0	is and is in compliance with the investment policy adopted by the Board of Directors to be effective on January 1, 2014. restment liquidity and anticipated revenues are available to meet budgeted expenditure requirements for the next thirty	ઝ ઝ ઝ	
0		Par Value	10,750,840.85	0'000'000'6	38,333,333.33	41,000,000.00	50,000,000.00	149,084,174.18		530,710.29	149,614,884.47	August 31 Month Ending	36,097.59	159,840,375.27	0.27%	urately reflects all pooled investment Clerk of the Authority. Sufficient inv	Cash and Investments with GASB 31 Adjustment: Book Value of Cash & Investments before GASB 31 (Above) GASB 31 Adjustment to Books (See Note 3 on page 9) Total	
A MARK AND		Investments	Money Mkt Mutual Funds/Cash	Commercial Paper DiscAmortizing	Federal Agency Coupon Securities	Federal Agency DiscAmortizing	Local Agency Investment Funds	Investments	Cash	Passbook/Checking (not included in yield calculations)	about Total Cash and Investments	Total Earnings	Current Year	Average Daily Balance	Effective Rate of Return	"I certify that this investment report accurately reflects all pooled investments and is in compliance with the investment policy adopted by the Board of Directors to be effective on January 1, 2014 copy of this policy is available from the Clerk of the Authority. Sufficient investment liquidity and anticipated revenues are available to meet budgeted expenditure requirements for the next thirty devs and the next sty months."	Cash and Investment Book Value of Cash & I GASB 31 Adjustment to Total	

			OR	ANGE COU Portfol Portfolio D	RANGE COUNTY FIRE AUTHORITY Portfolio Management Portfolio Details - Investments	JTHORITY ent ments					
				λųς	August 31, 2014	(See Note 1 on page 9)	(See Note 2 on page 9)				
CUSIP	Investment #	lssuer	Average Balance	Purchase Date	Par Value	Market Value	Book Value	Stated Rate	YTM/C 365	Days to Maturity	Maturity
Money Mkt Mutual Funds/Cash	ial Funds/Cash										
SYS528	528	High Mark 100% US Treasury MMF	Treasury MMF		10,750,840.85	10,750,840.85	10,750,840.85	0.001	0.001	-	
;	Sut	Subtotal and Average	12,929,159.53		10,750,840.85	10,750,840.85	10,750,840.85		0.001	-	
Commercial Pap	Commercial Paper DiscAmortizing	Buj				I I I					
36959JKAD	829	GEN ELEC CAP CRP	ць	07/01/2014	9,000,000.00	8,998,470.00	8,998,927,50	0.110	0.112	39	10/10/2014
-	Sut	Subtotal and Average	12,159,765.37		9,000,000,00	8,998,470.00	8,998,927.50		0.112	8	
Federal Agency (Federal Agency Coupon Securities	ş							:		
3133ECM76	809	Federal Farm Credit	Federal Farm Credit Bank (Callable anytime) 04/25/2013) 04/25/2013	9,000,000,0	8,992,080.00	8,996,542.90	0.400	0.424	589	04/22/2016
3133804V6	787	Fed Home Loan Bar	Fed Home Loan Bank (Callable anytime)	08/09/2012	6,000,000.00	5,992,560.00	6,000,000.00	1.000	0.981	1,073	08/09/2017
3133813K4 313382DC4	800	Fed Home Loan Bar	Fed Home Loan Bank (Callable 9-9-14)	12/20/2012	00.000,000,6	8,968,500.00	9,009,398,07	1.000	0.966	1,165	11/09/2017
3130A2MX1	833	Fed Home Loan Ban	Fed Home Loan Bank (Callable 10-29-14)	03/15/2013 07/29/2014	5,333,333.33 9.000.000.00	5,326,880.00 8.991.000.00	5,332,790.04 9 000 000 00	0.470	0.477	553 563	03/07/2016 07/20/2046
	Sub	 Subtotal and Average 	38.338.749.84		38 313 111 11	38 271 020 00	10 175 74 04			3	~ ~ ~ ~ ~ ~ ~ ~ ~ ~ ~ ~ ~ ~ ~ ~ ~ ~ ~ ~
Federal Agency I	Federal Agency DiscAmortizing		-					:			
313589N58	831	Fort Noti Monto Accor		1 100 100 L							
313397F55	827	Freddie Mac	2	04/24/2014	5.000.000.00	5,000,000 00	8,998,995.00 4 000 044 17	0.060	0.062	67	11/07/2014
313396BF9	832	Freddie Mac		07/01/2014	9,000,000,8	8.997,750.00	8.996.602.50	0.000	000	161	01/20/015
313385H33 2123851 70	828	Fed Home Loan Bank	ž	06/19/2014	8,000,000,00	8,999,910.00	8,999,687.50	0.050	0.051	52	09/26/2014
010000L/8	830	Fed Home Loan Bank	¥	07/01/2014	8,000,000.00	8,999,730.00	8,999,205.00	0:060	0.062	ຮ	10/24/2014
	Sut	Subtotal and Average	46,412,700.54		41,000,000.00	40,996,670.00	40,994,444.17		0.062	8	
Local Agency Investment Funds	vestment Funds						An and a manufacture later data. A state to a manufacture of a data		and the shares in a second		-
SYS336	336	Local Agency Invstmt Fund	it Fund		50,000,000.00	50,014,937.50	50,000,000,00	0.260	0.260	-	
	Sut	Subtotal and Average	50,000,000.00		50,000,000.00	50,014,937.50	50,000,000.00		0.260	[
		Total and Average	159,840,375.27		149,084,174.18	149,031,938.35	149,082,943.53		0.285	194	

	YTM/C Days to 365 Maturity		0.000 1	0.000 1	0.000 1	0.000 1	-	0.285 194
	Stated Book Value Rate	1	15,000.00	20,000.00	245,710.29	250,000.00		149,613,653.82
≻			15,000.00	20,000.00 2	N	250,000.00 25		
E AUTHORIT ement · Cash 14	ue Market Value				(N			47 149,562,648.64
GE COUNTY FIRE AUTHORITY Portfolio Management Portfolio Details - Cash August 31, 2014	Par Value		15,000.00	20,000.00	245,710.29	250,000.00		149,614,884.47
ORANGE C Port Port	je Purchase ce Date		07/01/2014	07/01/2014	07/01/2014	07/01/2014	00	27
0	Average Balance		olan Admin		fornia		0.00	159,840,375.27
	lssuer		American Benefit Plan Admin	Revolving Fund	Union Bank of California	CORVEL	Average Balance	Total Cash and Investments
	Investment #	Money Mkt Mutual Funds/Cash	10104	10033	4	361		Total Cas
	cusip	Money Mkt Mu	SYS10104	SYS10033	SYS4	SYS361		

ſ

(This Page Intentionally Left Blank)

THE REPORT

ORANGE COUNTY FIRE AUTHORITY Aging Report By Maturity Date As of September 1, 2014

Orange County Fire Authority 1 Fire Authority Road Irvine, Irvine, CA 92602 (714)573-6301

								Maturity Par Value	Percent of Portfolio	Current Book Value	Current Market Value
Aging Interval:	: 0 days	ays	(09/01/2014 - 09/01/2014	. 09/01/2014)		6 Maturities	0 Payments	61,281,551.14	40.96%	61,281,551.14	61,296,488.64
Aging Interval:		1 - 30 days	(09/02/2014 - 10/01/2014	. 10/01/2014)		2 Maturities	0 Payments	14,000,000.00	9.36%	13,999,641.67	13,999,910.00
Aging Interval:		31 - 60 days	(10/02/2014 - 10/31/2014	. 10/31/2014)		2 Maturities	0 Payments	18,000,000.00	12.03%	17,998,132.50	17,998,200.00
Aging Interval:		61 - 91 days	(11/01/2014 - 12/01/2014	. 12/01/2014)		1 Maturities	0 Payments	00.000,000,6	6.01%	8,998,995.00	8,999,280.00
Aging Interval:		92 - 121 days	(12/02/2014 - 12/31/2014	. 12/31/2014)		0 Maturities	0 Payments	0.00	0.00%	0.00	0.0
Aging Interval: 122 - 152 days	: 122.	- 152 days	(01/01/2015 - 01/31/2015	. 01/31/2015)		1 Maturities	0 Payments	9,000,000.00	6.01%	8,996,602.50	8,997,750.00
by Aging Interval: 153 - 183 days	: 153 -	- 183 days	(02/01/2015 - 03/03/2015	03/03/2015)		0 Maturities	0 Payments	00.0	0.00%	0.00	0.00
Aging Interval: 184 - 274 days	: 184 .	· 274 days	(03/04/2015 - 06/02/2015	. 06/02/2015)		0 Maturities	0 Payments	0.00	0.00%	0.00	0.00
Aging Interval: 275 - 365 days	: 275 -	- 365 days	(06/03/2015 - 09/01/2015	09/01/2015)		0 Maturities	0 Payments	0.00	0.00%	0.00	0.00
Aging Interval: 366 - 1095 days	: 366 -	. 1095 days	(09/02/2015 - 08/31/2017	. 08/31/2017)		4 Maturities	0 Payments	29,333,333.33	19.60%	29,329,332.94	29,302,520.00
Aging Interval: 1096 - 1825 days	: 1096	- 1825 days	(09/01/2017 - 08/31/2019	08/31/2019)		1 Maturities	0 Payments	9,000,000.00	6.02%	9,009,398.07	8,968,500.00
Aging Interval:	: 1826	Aging Interval: 1826 days and after (09/01/2019	- (09/01/2019	(0 Maturities	0 Payments	0.00	0.00%	0.00	0.00
					Total for	17 Investments	0 Payments		100.00	149,613,653.82	149,562,648.64

Monthly Investment Report	T REPORT	Market value of the LAIF investment is calculated using a fair value factor provided by LAIF. The MUFG Union Bank (formerly Union Bank) Trust Department provides market values of the remaining investments.	ccounting adjustment.	GASB 31 requires governmental entities to report investments at fair value in the financial statements and to reflect the corresponding unrealized gains/ (losses) as a component of investment income. The GASB 31 adjustment is recorded only at fiscal year end. The adjustment for June 30, 2014 includes an increase of \$14,938 to the LAIF investment and a decrease of \$(109,104) to the remaining investments.	The Highmark money market mutual fund functions as the Authority's sweep account. Funds are transferred to and from the sweep account to/from OCFA's checking account in order to maintain a target balance of \$1,000,000 in checking. Since this transfer occurs at the beginning of each banking day, the checking account sometimes reflects a negative balance at the close of the banking day. The negative closing balance is not considered an overdraft since funds are available in the money market mutual fund. The purpose of the sweep arrangement is to provide sufficient liquidity to cover outstanding checks, yet allow that liquidity to be invested while payment of the outstanding checks is pending.
THE REPORT OF TH	FO PORTFOLIO MANAGEMENT REPORT	t Department provides market valu	ortized cost before the GASB 31 a	antities to report investments at fai s/ (losses) as a component of inv The adjustment for June 30, 201 9,104) to the remaining investmen	ual fund functions as the Authorit. DCFA's checking account in orde rs at the beginning of each bankir the banking day. The negative ioney market mutual fund. The p tanding checks, yet allow that 1 tanding checks, yet allow that 1
Treasury & Financial Planning	NOTES TO	Market value of the LAIF investment is calculated using a fair value factor provided by LAIF. The Bank (formerly Union Bank) Trust Department provides market values of the remaining investments.	Book value reflects the cost or amortized cost before the GASB 31 accounting adjustment.	GASB 31 requires governmental entities to report investments at fair the corresponding unrealized gains/ (losses) as a component of inves recorded only at fiscal year end. The adjustment for June 30, 2014 investment and a decrease of \$(109,104) to the remaining investments.	The Highmark money market muth from the sweep account to/from C checking. Since this transfer occu a negative balance at the close of since funds are available in the m sufficient liquidity to cover outst outstanding checks is pending.
		Note 1:	Note 2:	Note 3:	Note 4:

Treasury & Financial Planning



Monthly Investment Report

Local Agency Investment Fund (LAIF)

As of August 31, 2014, OCFA has \$50,000,000 invested in LAIF. The fair value of OCFA's LAIF investment is calculated using a participant fair value factor provided by LAIF on a quarterly basis. The fair value factor as of June 30, 2014 is 1.00029875. When applied to OCFA's LAIF investment, the fair value is \$50,014,938 or \$14,938 above cost. Although the fair value of the LAIF investment is higher than cost, OCFA can withdraw the actual amount invested at any time.

LAIF is included in the State Treasurer's Pooled Money Investment Account (PMIA) for investment purposes. The PMIA market valuation at August 31, 2014 is included on the following page.

State of California Pooled Money Investment Account Market Valuation 8/31/2014

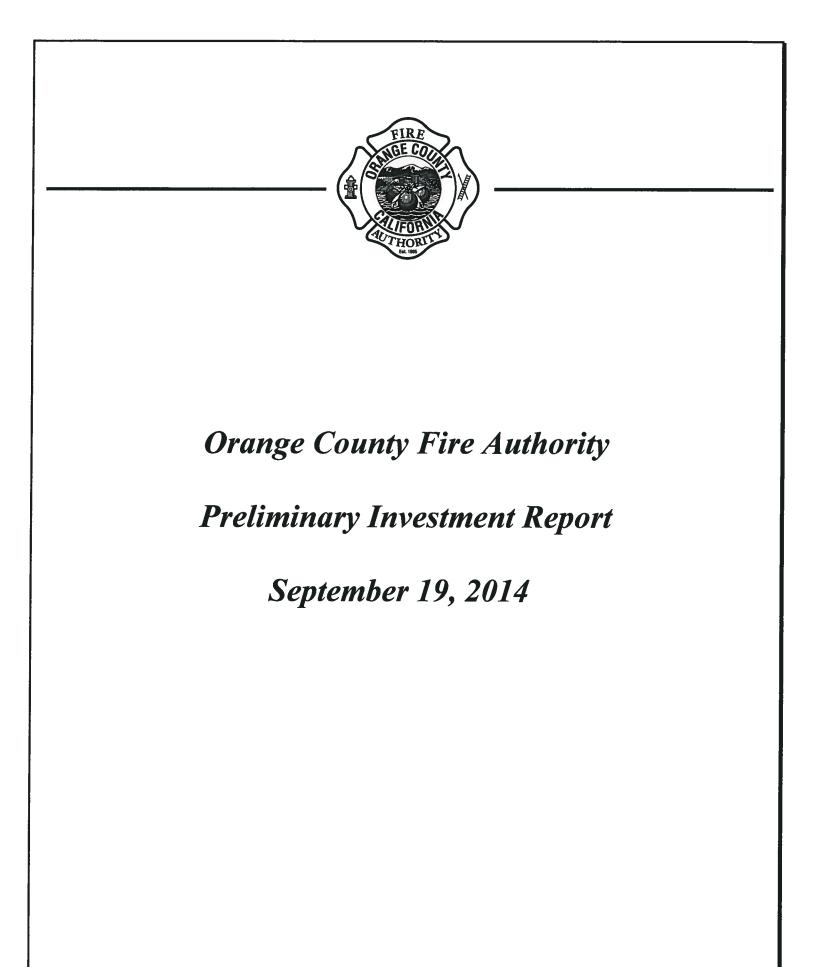
Description		arrying Cost Plus rued Interest Purch.	Fair Value	Ac	crued Interest
United States Treasury:					
Bills	\$	11,337,702,416.48	\$ 11,347,203,500.00		NA
Notes	\$	20,963,749,276.64	\$ 20,979,492,500.00	\$	17,255,748.00
Federal Agency:			 		
SBA	\$	574,538,034.57	\$ 571,141,911.05	\$	525,162.18
MBS-REMICs	\$	114,523,260.77	\$ 122,656,458.65	\$	545,455.32
Debentures	\$	1,811,757,060.04	\$ 1,809,416,400.00	\$	5,740,238.00
Debentures FR	\$	-	\$ 	\$	-
Discount Notes	\$	1,419,400,222.20	\$ 1,419,718,800.00		NA
GNMA	\$	-	\$ -	\$	
Supranational Debentures	\$	149,917,129.22	\$ 150,100,000.00	\$	99,325.00
CDs and YCDs FR	\$		\$ -	\$	
Bank Notes	\$	300,000,000.00	\$ 300,001,091.98	\$	123,694.44
CDs and YCDs	\$	8,500,015,389.30	\$ 8,496,403,948.00	\$	4,349,437.49
Commercial Paper	\$	3,708,839,386.11	\$ 3,709,246,611.11		NA
Corporate:	<u> </u>				·····
Bonds FR	\$	-	\$ -	\$	-
Bonds	\$	-	\$ 	\$	-
Repurchase Agreements	\$	-	\$ 	\$	
Reverse Repurchase	\$	-	\$ -	\$	
Time Deposits	\$	5,000,240,000.00	\$ 5,000,240,000.00		NA
AB 55 & GF Loans	\$	978,969,721.22	\$ 978,969,721.22		NA
TOTAL	\$	54,859,651,896.55	\$ 54,884,590,942.01	\$	28,639,060.43

Fair Value Including Accrued Interest

54,913,230,002.44

Repurchase Agreements, Time Deposits, AB 55 & General Fund loans, and Reverse Repurchase agreements are carried at portfolio book value (carrying cost).

\$



The control of an page (8) (See Note 2 on page (8)) (See	(See Note 1 on page 19) (See Note 2 on page 19) Part Water Book See Note 2 on page 19) 10 20.04.066.47 5.74.46 1.74.66 1 1 1 383 383 381 383 381 383 381 383 381 383 381 383 381 383 381 383 381 381 383 381 383 381 383 381 383 381 381 383 381 3			ORANGE COUNTY FIRE AUTH Portfolio Management Portfolio Summary September 19, 2014	VGE COUNTY FIRE AUTHORITY Portfolio Management Portfolio Summary September 19, 2014			0	Orange County Fire Authority 1 Fire Authority Road Irvine, Irvine, CA 92602 (714)573-6301	y Fire Authority Authority Road Author, CA 92602 (714)573-6301
	Particle Marrier <			(See Note 1 on page 18)	(See Note 2 on page 18)					
$ \begin{array}{c ccccccccccccccccccccccccccccccccccc$	$ \begin{array}{c ccccccccccccccccccccccccccccccccccc$	nvestments	Par Value	Market Vatue	Book Value	% of Portfolio	Term	Days to Maturity	YTM/C 360 Equiv.	YTM/C 365 Equiv.
$ \begin{array}{ c c c c c c c c c c c c c c c c c c c$	orbital 8,00,000.00 8,99,460.00 5,90,460.00 5,90,460.00 5,90,460.00 5,90,460.00 5,90,460.00 5,90,460.00 5,90,460.00 5,90,460.00 5,90,460.00 5,90,460.00 5,90,460.00 5,90,460.00 5,90,460.00 5,90,460.00 5,90,460.00 5,90,460.00 5,90,460.00 5,90,460.00 5,90,470.00 5,90,000.00 <	foney Mkt Mutual Funds/Cash	8,704,896.47	8,704,896.47	8,704,896.47	5.76		-	0.001	0.001
	mile 38,333,333 38,13,4600 38,338,70.51 25.36 1,285 64 066 63 4,968,470.00 50,000.000.00 51,135 15,1037,327,135 15,1037,327,135 10,000% 377 18 0.229 0 213 1,589,316,43 1,589,316,43 1,589,316,43 1,589,316,43 1,589,316,43 0,000 0,076 0,279 0 <t< td=""><td>commercial Paper DiscAmortizing</td><td>6,000,000,0</td><td>8,999,460.00</td><td>8,999,450.00</td><td>5.96</td><td>101</td><td>50</td><td>0.110</td><td>0.112</td></t<>	commercial Paper DiscAmortizing	6,000,000,0	8,999,460.00	8,999,450.00	5.96	101	50	0.110	0.112
$ \frac{4,984,370,00}{50,000,000} = \frac{4,984,370,00}{50,014,337,50} = \frac{4,984,370,00}{50,000,000} = \frac{23,79}{37,10} = \frac{128}{71} = \frac{59}{0.256} = \frac{0.062}{50,000,000,00} = \frac{33,10}{371} = \frac{1}{165} = \frac{0.226}{0.279} = \frac{151,033,229,80}{100,006} = \frac{1,569,316,43}{151,037,921,98} = \frac{1,569,316,43}{100,006} = \frac{1,569,316,43}{151,037,921,98} = \frac{1,569,316,43}{152,607,238,41} = \frac{1,569,316,43}{371} = \frac{1,556,7,238,41}{371} = \frac{1,569,316,43}{371} = \frac{1,569,316,43}{371} = \frac{1,569,316,43}{371} = \frac{1,556,7,238,41}{371} = \frac{1,569,316,43}{371} = \frac{1,569,316,43}{371} = \frac{1,556,7,238,41}{371} = \frac{1,569,316,43}{371} = \frac{1,569,316,45}{371} = \frac{1,556,7,238,41}{371} = \frac{1,569,34}{371} = \frac{1,569,34}{52,607,538} = \frac{1,556,7,238,41}{52,50} = \frac{1,556,7,238,51}{52,50} = \frac{1,556,7,238,51}{52,50} = \frac{1,556,7,238,51}{5$	$ \begin{array}{ c c c c c c c c c c c c c c c c c c c$	ederal Agency Coupon Securities	38,333,333.33	38,130,450.00	38,338,705.51	25.38	1,285	654	0.666	0.675
$ \begin{array}{c ccccccccccccccccccccccccccccccccccc$	ds $\overline{50.000.000}$ $\overline{50.043735}$ $\overline{50.043735}$ $\overline{50.043735}$ $\overline{50.00000}$ $\overline{31.0}$ 1 1 $\overline{0.286}$ main 1,589.316.43 1,589.316.43 1,589.316.43 1,589.316.43 1,589.316.43 0.000% $\overline{371}$ 165 $\overline{0.279}$ $\overline{0}$ main 15.2.607.238.41 1,589.316.43 1,589.316.43 1,589.316.43 $\overline{0}$ <td< td=""><td>ederal Agency DiscAmortizing</td><td>45,000,000.00</td><td>44,998,470.00</td><td>44,994,870.00</td><td>29.79</td><td>128</td><td>59</td><td>0.062</td><td>0.063</td></td<>	ederal Agency DiscAmortizing	45,000,000.00	44,998,470.00	44,994,870.00	29.79	128	59	0.062	0.063
151,036,229.80 150,848,213.97 151,037,921.36 100.00% 371 185 0.279 ons) 1.569,316.43 1,569,316.43 1,569,316.43 1,569,316.43 1 0.000 ents 1.560,316.43 1,569,316.43 1,569,316.43 1 1 0 ents 152,607,546.23 152,417,530.40 152,607,238.41 371 185 0.279 September 19 Month Ending Fiscal Year To Date 93,791.13 371 185 0.279 22,402.60 93,791.13 0.29% 0.5% 0.5% 0.5%	151,036,228.00 150,346,213.97 151,037,921.98 100.00% 371 165 0.279 000 $1,569,316,43$ $1,569,316,43$ $1,569,316,43$ $1,569,316,43$ $1,569,316,43$ $1,569,316,43$ $1,569,316,43$ $1,569,316,43$ $1,569,316,43$ $1,569,316,43$ $1,569,316,43$ $1,569,316,43$ $1,569,316,43$ $1,569,316,43$ $1,52,607,238,44$ 371 185 0.279 0.279 000 001 Fiscal Year To Date $152,607,238,44$ $152,607,238,44$ 371 185 0.279 0.279 September 19 Month Ending Fiscal Year To Date $0.259%$ $0.259%$ $0.259%$ $0.259%$ $0.259%$ $0.259%$ $0.259%$ $0.259%$ $0.259%$ $0.259%$ $0.259%$ $0.259%$ $0.259%$ $0.259%$ $0.259%$ $0.274,52$ $0.229%$ $0.259%$ $0.259%$ $0.274,52$ 0.279 0.279 $0.210%$ 0.274 $0.219%$ $0.219%$ $0.219%$ $0.219%$ $0.219%$ $0.219%$ $0.219%$ $0.219%$ $0.219%$ $0.219%$ $0.219%$ $0.219%$ $0.219%$ $0.219%$	ocal Agency Investment Funds	50,000,000.00	50,014,937.50	50,000,000.00	33.10	-	-	0.256	0.260
I.569,316.43 1,569,316.43 1,569,316.43 1,569,316.43 1 0.000 Instant 152,607,546.23 152,417,530.40 152,607,238.41 371 185 0.279 Instant 152,607,546.23 152,607,238.41 371 185 0.279 September 19 Month Ending Fiscal Year To Date 33,791.13 33,791.13 0.29% O.29% 0.29% 0.26%	$ \begin{array}{ c c c c c c c c c c c c c c c c c c c$	vestments	151,038,229.80	150,848,213.97	151,037,921.98	100.00%	371	185	0.279	0.283
ns) 1,569,316.43 1,569,316.43 1,569,316.43 1,569,316.43 1 0.000 ents 152,607,546.23 152,417,530.40 152,607,238.41 371 185 0.000 ents 152,607,546.23 152,417,530.40 152,607,238.41 371 185 0.279 September 19 Month Ending Fiscal Year To Date 93,791.13 163,544,965.34 163,912,024.52 0.26% O.29% 0.29% 0.26% 0.26% 0.26% 0.26% 0.26%	ms $1,560,316,43$ $1,560,316,43$ $1,560,316,43$ $1,560,316,43$ $1,560,316,43$ $1,560,316,43$ $1,560,316,43$ $1,000$ mis $152,607,238,41$ $152,607,238,41$ 371 185 $0,279$ 0 september 19 Month Ending Fiscal Vear To Date $93,791.13$ $152,607,238,41$ 371 185 0.279 0 September 19 Month Ending Fiscal Vear To Date $93,791.13$ $150,541,955.34$ $163,912,024,52$ 0.29% 0.29% 0.29% 0.29% 0.29% 0.26% $0.$	ash								
ents 152,607,546.23 152,417,530.40 152,607,238.41 371 185 0.279 371 185 0.279 September 19 Month Ending Fiscal Year To Date 22,402.60 93,791.13 150,544,965.34 163,912,024.52 0.29% 0.26%	ents 152,607,346.23 152,417,530.40 152,607,238.41 371 155 0.279 0.279 $152,407,238.41$ 371 155 0.279 0.279 $152,607,238.41$ 371 155 0.279 0.279 $152,607,238.41$ 371 155 0.279 0.279 $152,607,238.41$ 155 0.29% 0.26% 0	<pre>ssbook/Checking of included in yield calculations)</pre>	1,569,316.43	1,569,316.43	1,569,316.43		-	÷	0.000	0.000
September 19 Month Ending Fiscal Year To 22,402.60 93,75 150,544,965.34 0.29%	September 19 Month Ending Fiscal Year To Date 22,402.60 93,791,13 150,544,965.34 163,912,024.52 150,544,965.34 163,912,024.52 0.28% 0.26% ent report accurately reflects all pooled investments and is in compliance with the investment policy adopted by the Board of Directors to be effective on January 1, 2014. ent report accurately reflects all pooled investment jouldity and anticipated revenues are available to meet budgeted expenditure requirements for the next thirty the first investment jouldity and anticipated revenues are available to meet budgeted expenditure requirements for the next thirty the first investment budgeted expenditure requirements for the next thirty the first investment budgeted expenditure requirements for the next thirty the first investment to Books (See Note 3 on page 18) a Investment to Books (See Note 3 on page 18)	otal Cash and Investments	152,607,546.23	152,417,530.40	152,607,238.41		371	185	0.279	0.283
22,402.60 93,75 150,544,965.34 163,912,02 0.29%	22,402.60 93,791,13 150,544,965.34 163,912,024,52 0.29% 0.26% noted investments and is in compliance with the investment policy adopted by the Board of Directors to be effective on January 1, 2014. while from the Clerk of the Authority. Sufficient investment investment policy adopted by the Board of Directors to be effective on January 1, 2014. while from the Clerk of the Authority. Sufficient investment investment investment policy adopted by the Board of Directors to be effective on January 1, 2014. All the Clerk of the Authority. Sufficient investment investment investment policy adopted by the Board of Directors to be effective on January 1, 2014. All the Clerk of the Authority. Sufficient investment investment policy adopted by the Board of Directors to be effective on January 1, 2014. All the Clerk of the Authority. Sufficient investment investment investment is and anticipated revenues are available to meet budgeted expenditure requirements for the next thirty the for the next thirty the for the Authority. Sufficient investment is to constant the Clerk of the Author of Cash & Investments before GASB 31 (Above) a divestment to Books (See Note 3 on page 18) 5 152,607,238.41 a for the Books (See Note 3 on page 18) 5 152,607,238.41	otal Earnings	September 19 Month Ending	Fiscal Year To D	ate					
150,544,965.34 163,912,02 0.29%	150,544,965.34 163,912,024.52 0.29% 0.26% ent report accurately reflects all pooled investments and is in compliance with the investment policy adopted by the Board of Directors to be effective on January 1, 2014. ent report accurately reflects all pooled investment policy adopted by the Board of Directors to be effective on January 1, 2014. ent report accurately reflects all pooled investment policy adopted by the Board of Directors to be effective on January 1, 2014. ent report accurately reflects all pooled investment policy and anticipated revenues are available to meet budgeted expenditure requirements for the next thirty the meet budgeted expenditure requirements for the next thirty term end Total to Board of Directors to be effective on January 1, 2014. end Total	Irrent Year	22,402.60	93.791	13					
0.29%	0.29% 0.26% of report accurately reflects all pooled investments and is in compliance with the investment policy adopted by the Board of Directors to be effective on January 1, 2014. of the Authority. Sufficient investment jouldity and anticipated revenues are available to meet budgeted expenditure requirements for the next thiny these investments with GASB 31 dijustments of the Norstments with GASB 31 (Above) 3 1 Adjustment to Books (See Note 3 on page 18)	/erage Daily Balance	150,544,965.34	163,912,024	-52					
		fective Rate of Return	0.29%		.26%					
	Value of Cash & Investments before GASB 31 (Above) \$ 152,0 3 31 Adjustment to Books (See Note 3 on page 18) <u>\$ 152,0</u>	Cash and Investm	sante with CASB 21 Adjuctment:							
		cash ang myesu Book Value of Cas GASB 31 Adjustm Total	renus with GASE 31 Adjustment: h & Investments before GASE 31 (A ant to Books (See Note 3 on page 18	046)	152,0	r 0 +				
and Investments with GASB 31 Adjustment: Value of Cash & Investments before GASB 31 (Above) \$ 152,0 3 31 Adjustment to Books (See Note 3 on page 18) \$ 152,4							2			

Page 13

(

			Portrollo Detalis - Investments September 19, 2014	September 19, 2014						
CUSIP Investment #	Issuer	Average Relence	Purchase Date	and Value	(See Note 1 on page 18)	(See Note 2 on page 18)	i)	YTMIC	Days to	Meturity
Money Mkt Mutual Funds/Cash					ANIA VALVA	DOOK VAIUE	ANA	800	Matury	Date
SYS528 528	High Mark 100% US Treasury MMF	y MMF	l	8,704,896.47	8,704,896.47	8,704,896.47	0.001	0.001	-	
Mns	Subtotal and Average	10,054,448.89		8,704,896.47	8,704,896.47	8,704,896.47		0.001	-	
Commercial Paper DiscAmortizing	ðu									!
36959JKA0 829	GEN ELEC CAP CRP		07/01/2014	9,000,000,000	8,999,460.00	8,999,450.00	0.110	0.112	8	10/10/2014
Subt	Subtotal and Average	8,999,202.50		9,000,000.00	8,999,460.00	8,999,450.00		0.112	8	
Federal Agency Coupon Securities		A TATA	· · ·			-				t į
~	Federal Farm Credit Bank (Callable anytime) 04/25/2013	allable anytime,) 04/25/2013	00.000,000,8	8,964,430.00	8,996,654.04	0.400	0.424	580 0	04/22/2016
	Fed Home Loan Bank (Callable anytime)	able anytime)	08/09/2012	6,000,000.00	5,973,060.00	6,000,000,00	1.000	0.981	1,054 0	08/09/2017
3133813R4 800 3133827CC4 803	Fed Home Loan Bank (Callable 10-9-14)	able 10-9-14)	12/20/2012	9,000,000,00	8,869,680,00	9,009,242.52	1.000	0.966		11/09/2017
	Fed Home Loan Bank (Callable anyune) Fed Home Loan Bank (Callable 10-29-14)	able anyume) ble 10-29-14)	03/15/2013	5,333,333.33 0,000,000,000	5,321,280.00	5,332,808.95	0.470	0.477		03/07/2016
*				nn'nnn'nnn's	a'aez'nnn.nn	00,000,000,8	0.550	0.550	8	07/29/2016
	Subtotal and Average	38,338,717.59		38,333,333.33	38,130,450.00	38,338,705.51		0.675	654	
Federal Agency DiscAmortizing										
	Fed Natl Mortg Assoc		07/01/2014	9,000,000.00	8,999,820.00	8,999,280.00	0.060	0.062		11/07/2014
	Freddie Mac		07/01/2014	9,000,000,00	8,999,100.00	8,997,030.00	0.090	0.093	132 0	01/30/2015
313385/133 828	Fed Home Loan Bank		06/19/2014	6,000,000,6	9,000,000.00	8,999,925.00	0.050	0.051		09/26/2014
	Fed Home Loan Bank		0//01/2014 09/11/2014	00.000,000,9	8,999,910.00 8 000 640 00	8,999,490.00 8 000 145 00	0.060	0.062	5 F	10/24/2014
		43,152,596.36		45.000.000.00	44 998.470.00	44.994.870.00	2			
Local Agency Investment Funds			1				-		3	
SYS336 336	Local Agency Invstmt Fund			50,000,000.00	50,014,937.50	50,000,000.00	0.260	0.260	-	
Subt	Subtotal and Average	50,000,000.00		50,000,000.00	50,014,937.50	50,000,000.00		0.260	-	
	Total and Average	150,544,965.34		151,038,229.80	150,848,213.97	151,037,921.98		0.283	185	

CUSIP Investment # Issuer Average Balance Purchase Par Value Market Value Money Mixt Mutual Funds/Cash SYS10104 10104 American Benefit Plan Admin 07/01/2014 15,000.00 15,000.00 15,000.00 05,000.00 05/00.00 0	Portfolio Management Portfolio Details - Cash September 19, 2014		
y Mkt Mutual Funds/Cash 07/01/2014 15,000.00 104 10104 American Benefit Plan Admin 07/01/2014 15,000.00 033 10033 Revolving Fund 07/01/2014 20,000.00 033 10033 Revolving Fund 07/01/2014 1,284,316.43 1,2 1 361 CORVEL 07/01/2014 250,000.00 2 1 361 CORVEL 07/01/2014 250,000.00 2	Market Value	Stated YTW Book Value Rate 3	YTM/C Days to 365 Maturity
104 10104 American Benefit Plan Admin 07/01/2014 15,000.00 033 10033 Revolving Fund 07/01/2014 20,000.00 033 10033 Revolving Fund 07/01/2014 20,000.00 1 361 CORVEL 07/01/2014 1,284,316.43 1,2 1 361 CORVEL 07/01/2014 250,000.00 2 1 Average Balance 0.00 00 0 2			
033 10033 Revolving Fund 07/01/2014 20,000.00 4 Union Bank of California 07/01/2014 1,284,316.43 1, 361 CORVEL 07/01/2014 250,000.00 Average Balance 0.00	15,000.00	15,000.00 0.000	6
4 Union Bank of California 07/01/2014 1,284,316.43 1, 361 CORVEL 07/01/2014 250,000.00 Average Balance 0.00	20,000.00	20,000.00 0.000	1
361 CORVEL 07/01/2014 250,000.00 Average Balance 0.00	1,284,316.43	1,284,316.43 0.000	1
	250,000.00	250,000.00 0.000	1
			-
Total Cash and Investments 150,544,965.34 152,607,546.23 152,417,530.40		,238.41 0.283	33 185

(This Page Intentionally Left Blank)



ORANGE COUNTY FIRE AUTHORITY Aging Report By Maturity Date As of September 20, 2014

Orange County Fire Authority 1 Fire Authority Road Irvine, CA 92602 (714)573-6301

Aging Interval: O days (09/20/12014 09/20/2014 08/20/2014 08/20/2014 08/20/2014 08/20/2014 08/20/2014 08/20/2014 08/20/2014 08/20/2014 08/20/2014 07/2993,750.00 02/2923,750.00 02/2923,750.00 02/2923,750.00 02/2923,750.00 02/2923,750.00 02/292,750.00 02/292,750.00								Maturity Par Value	Percent of Portfolio	Current Book Value	Current Market Value
- 10/20/2014) 2 Maturities 0 Payments 14,000,000.00 17,99% 17,999,375.00 - 11/19/2014) 2 Maturities 0 Payments 18,000,000.00 11.79% 17,998,770.00 - 12/20/2014) 1 Maturities 0 Payments 9,000,000.00 5.90% 8,999,145.00 - 12/20/2015) 1 Maturities 0 Payments 9,000,000.00 5.90% 8,997,030.00 - 01/19/2015) 1 Maturities 0 Payments 9,000,000.00 5.90% 8,997,030.00 - 02/19/2015) 1 Maturities 0 Payments 0.00 0.00% 0.00% 0.00 - 03/22/2015) 0 Maturities 0 Payments 0.00 0.00% 0.00% 0.00 - 03/22/2015) 0 Maturities 0 Payments 0.00 0.00% 0.00% 0.00 0.00 - 09/19/2015) 0 Maturities 0 Payments 29,333,33.33 19,22% 29,323,452.99 0.00 - 09/19/2015) 0 Maturities 0 Payments 29,333,33.33 19,22% 29,323,452.99 0.00 - 09/19/2015) <td>Aging Interval:</td> <td></td> <td>(09/20/2014</td> <td>- 09/20/2014)</td> <td></td> <td>6 Maturities</td> <td>0 Payments</td> <td>60,274,212.90</td> <td>39.50%</td> <td>60,274,212.90</td> <td>60,289,150.40</td>	Aging Interval:		(09/20/2014	- 09/20/2014)		6 Maturities	0 Payments	60,274,212.90	39.50%	60,274,212.90	60,289,150.40
- 11/19/2014 2 Maturities 0 Payments 18,000,000.00 17.9% 17.988,770.00 - 12/20/2014 1 Maturities 0 Payments 9,000,000.00 5.90% 8,999,145.00 - 01/19/2015 0 Maturities 0 Payments 9,000,000.00 5.90% 8,997,030.00 - 01/19/2015 0 Maturities 0 Payments 0 Payments 9,000,000.00 5.90% 8,997,030.00 - 02/19/2015 0 Maturities 0 Payments 0 Payments 0.00 0.00% 0.00 - 02/12/2015 0 Maturities 0 Payments 0.00 0.00% 0.00% 0.00 - 03/22/2015 0 Maturities 0 Payments 0.00 0.00% 0.00% 0.00 - 03/22/2015 0 Maturities 0 Payments 29,333.33 19.22% 29,39,423.99 2 - 03/20/2015 0 Maturities 0 Payments 29,333.33 19.22% 29,329,423.99 2 - 03/19/2017 0 Maturities 0 Payments 29,000,000 5.90% 9,009,242.52 2 - 03/19/2019 <td>Aging Interval:</td> <td></td> <td>(09/21/2014</td> <td>- 10/20/2014)</td> <td></td> <td>2 Maturities</td> <td>0 Payments</td> <td>18,000,000.00</td> <td>11.79%</td> <td>17,999,375.00</td> <td>17,999,460.00</td>	Aging Interval:		(09/21/2014	- 10/20/2014)		2 Maturities	0 Payments	18,000,000.00	11.79%	17,999,375.00	17,999,460.00
- 12/20/2014) 1 Maturities 0 Payments 9,000,000.00 5.90% 8,999,145.00 8,999,145.00 8,999,145.00 8,999,145.00 8,999,145.00 8,999,145.00 8,999,145.00 8,999,103.00	Aging Interval:		(10/21/2014 -	- 11/19/2014)		2 Maturities	0 Payments	18,000,000.00	11.79%	17,998,770.00	17,999,730.00
- 01/19/2015) 0 Maturities 0 Payments 0.00 0.00% 0.00 0.00 - 02/19/2015) 1 Maturities 0 Payments 9,000,000.00 5.90% 8,997,030.00 8,999,00 - 02/19/2015) 1 Maturities 0 Payments 0,000,000.00 5.90% 8,997,030.00 8,999,00 - 03/22/2015) 0 Maturities 0 Payments 0,000 0.00% 0.00% 0.00 - 03/22/2015) 0 Maturities 0 Payments 0.00 0.00% 0.00% 0.00 - 03/22/2015) 0 Maturities 0 Payments 0.00 0.00% 0.00% 0.00 - 09/2010 1 0 Maturities 0 Payments 29,333,333.33 19.22% 29,329,452.99 29,260,77 - 09/19/2017 1 4 Maturities 0 Payments 29,000,000.00 5.90% 9,009,242.52 8,869,68 - 09/19/2019 1 1 Maturities 0 Payments 9,000,000.00 5.90% 0,000 29,329,452.99 29,326,452.99 29,326,452.99 29,326,452.99 29,326,452.99 29,326,452.99 29,326,452.99 29,329,452.99 29,329,452.99 29,329,452.99 29,329,452.99	ging Interval:		(11/20/2014 -	- 12/20/2014)		1 Maturities	0 Payments	9,000,000.00	5.90%	8,999,145.00	8,999,640.00
- 02119/2015) 1 Maturitles 0 Payments 9,000,000.00 6.90% 8,997,030.00 8,9997,030 8,9997,030 8,9994,03 8,9997,030 8,9997,030 8,9997,030 8,9997,030 8,9997,030 8,9996,077 8,9997,030 8,9996,077 8,9997,030 8,9997,030 8,9995,000 7,000 0,00 0,00 0,00 0,00 0,00 0,00 0,00 0,00 0,00 0,00 1,00,00 1,00,00 1,00,00 1,00,00 1,00,00 1,00,00 0,00 0,00 0,00 0,00 0,00 0,00 0,00 0,00 0,00 0,00 0,00 0,00 0,00 0,00<	ging Interval:		(12/21/2014 .	. 01/19/2015)		0 Maturities	0 Payments	0.00	0.00%	0.00	0.0
- 03/22/2015) 0 Maturities 0 Payments 0.00 0.00% 0.00 - 06/21/2015) 0 Maturities 0 Payments 0.00 0.00% 0.00 - 06/21/2015) 0 Maturities 0 Payments 0.00 0.00% 0.00 - 09/20/2015) 0 Maturities 0 Payments 0.00 0.00% 0.00% 0.00 - 09/19/2017) 4 Maturities 0 Payments 29,333,333.33 19.22% 29,329,462.99 29,260,77 - 09/19/2017) 4 Maturities 0 Payments 29,000,000.00 5.90% 9,009,242.52 8,869,68 - 09/19/2019) 1 Maturities 0 Payments 9,000,000.00 5.90% 9,009,242.52 8,869,68 - 09/19/2019) 1 Maturities 0 Payments 9,000,000.00 5.90% 9,009,242.52 8,869,68 - 10) 1 Maturities 0 Payments 0.00 0.00% 0.00 0.00 - 10:00 1 Maturities 0 Payments 0.00 0.00% 0.00% 0.00 0.00 - 10:01 1 Maturities 0 Payments 0.00 0.00% 0.00% 0.00	ging Interval:	: 122 - 152 days	(01/20/2015 -	- 02/19/2015)		1 Maturities	0 Payments	9,000,000.00	5.90%	8,997,030.00	8,999,100.00
- 06/21/2015) 0 Maturities 0 Payments 0.00 0.00% 0.00 - 09/20/2015) 0 Maturities 0 Payments 0 - 00 0.00% 0.00 - 09/20/2015) 0 Maturities 0 Payments 0.00 0.00% 0.00% 0.00 - 09/19/2017) 4 Maturities 0 Payments 29,333,333.33 19.22% 29,329,462.99 29,260,77 - 09/19/2019) 4 Maturities 0 Payments 29,000,000.00 5.90% 9,009,242.52 8,869,68 - 09/19/2019) 1 Maturities 0 Payments 9,000,000.00 5.90% 9,009,242.52 8,869,68 - 09/19/2019) 1 Maturities 0 Payments 9,000,000.00 5.90% 9,009,242.52 8,869,68 - 1 0 Maturities 0 Payments 0.00 0.00% 0.00% 0.00 0.00 - 1 1 Total for 17 Investments 0 Payments 0.00 152,607,738.41 152,417,53	ging Interval:	: 153 - 183 days	(02/20/2015 .	. 03/22/2015)		0 Maturities	0 Payments	0.00	0.00%	0.00	0.0
- 09/20/2015 (0) 0 Maturities 0 Payments 0.00 0.00% 0.00 - 09/19/2017 (0) 4 Maturities 0 Payments 29,333,333.33 19.22% 29,329,462.99 29,260,77 - 09/19/2019 (0) 1 Maturities 0 Payments 29,000,000.00 5.90% 9,009,242.52 8,869,68 - 09/19/2019 (0) 1 Maturities 0 Payments 0.00 0.00 0.00% 9,009,242.52 8,869,68 - 09/19/2019 (0) 1 Maturities 0 Payments 0.00 0.00% 0.00% 9,009,242.52 8,869,68 - 09/19/2019 (0) 1 Maturities 0 Payments 0.00 0.00% </td <td>ging Interval:</td> <td>: 184 - 274 days</td> <td>(03/23/2015 -</td> <td>. 06/21/2015)</td> <td></td> <td>0 Maturities</td> <td>0 Payments</td> <td>0:00</td> <td>0.00%</td> <td>0.00</td> <td>0.0</td>	ging Interval:	: 184 - 274 days	(03/23/2015 -	. 06/21/2015)		0 Maturities	0 Payments	0:00	0.00%	0.00	0.0
- 09/19/2017) 4 Maturities 0 Payments 29,333,333 19.22% 29,329,462.99 29,260,77 - 09/19/2019) 1 Maturities 0 Payments 9,000,000.00 5.90% 9,009,242.52 8,869,68 - 09/19/2019) 1 Maturities 0 Payments 9,000,000.00 5.90% 9,009,242.52 8,869,68 - 0) 0 Maturities 0 Payments 0.00 0.00% 0.00% 0.00 Total for 17 Investments 0 Payments 0 Payments 100.00 152,607,238.41 152,417,53	ging Interval:	: 275 - 365 days	(06/22/2015 -	. 09/20/2015)		0 Maturities	0 Payments	0.00	0.00%	0.00	0.0
- 09/19/2019) 1 Maturities 0 Payments 9,000,000.00 5.90% 9,009,242.52 8,869,68 -) 0 Maturities 0 Payments 0.00 0.00% 0.00 Total for 17 Investments 0 Payments 0.00 100.00 152,607,238.41 152,417,53	ging Interval:	: 366 - 1095 days	(09/21/2015 -	. 09/19/2017)		4 Maturities	0 Payments	29,333,333.33	19.22%	29,329,462.99	29,260,770.00
-) 0 Maturities 0 Payments 0.00 0.00% 0.00 Total for 17 Investments 0 Payments 100.00 152,607,238.41 152,417,53	ging Interval:	: 1096 - 1825 days	(09/20/2017 -	. 09/19/2019)		1 Maturities	0 Payments	9,000,000.00	5.90%	9,009,242.52	8,869,680.00
17 Investments 0 Payments 100.00 152,607,238.41	ging Interval:	1826 days and afte	er (09/20/2019 -	(0 Maturities	0 Payments	0.00	0.00%	0.00	0.0
					Total for	17 Investments	0 Payments		100.00	152,607,238.41	152,417,530.40

Treasury & Financial Planning Monthly Investment Report	NOTES TO PORTFOLIO MANAGEMENT REPORT	Market value of the LAIF investment is calculated using a fair value factor provided by LAIF. The MUFG Union Bank Trust Department provides market values of the remaining investments.	Book value reflects the cost or amortized cost before the GASB 31 accounting adjustment.	GASB 31 requires governmental entities to report investments at fair value in the financial statements and to reflect the corresponding unrealized gains/ (losses) as a component of investment income. The GASB 31 adjustment is recorded only at fiscal year end. The adjustment for June 30, 2014 includes an increase of \$14,938 to the LAIF investment and a decrease of \$(109,104) to the remaining investments.	The Highmark money market mutual fund functions as the Authority's sweep account. Funds are transferred to and from the sweep account to/from OCFA's checking account in order to maintain a target balance of \$1,000,000 in checking. Since this transfer occurs at the beginning of each banking day, the checking account sometimes reflects a negative balance at the close of the banking day. The negative closing balance is not considered an overdraft since funds are available in the money market mutual fund. The purpose of the sweep arrangement is to provide sufficient liquidity to cover outstanding checks, yet allow that liquidity to be invested while payment of the outstanding checks is pending.
		Note 1:	Note 2:	Note 3:	Note 4:

CONSENT CALENDAR - AGENDA ITEM NO. 3 EXECUTIVE COMMITTEE MEETING October 16, 2014

TO: Executive Committee, Orange County Fire Authority

FROM: Lori Zeller, Assistant Chief Business Services Department

SUBJECT: Internal Control Review on Request for Proposal Process

Summary:

This agenda item is submitted to present the independent accountants' Agreed-Upon Procedures report of OCFA's internal control review on the Request for Proposal (RFP) process.

Committee Action:

At its October 8, 2014, meeting, the Budget and Finance Committee reviewed and unanimously recommended approval of this item.

Recommended Action:

Direct staff to implement the Auditor's recommendations as stated under OCFA management responses in the report.

Background:

At the March 14, 2012, Budget and Finance Committee meeting, the Committee approved the selection of Lance, Soll & Lunghard, LLP (LSL) as the auditing firm to complete a comprehensive review of OCFA's financial internal controls over the next three years. At the February 5, 2014, Budget and Finance Committee meeting, the Committee approved the scope of work for the second year of the comprehensive internal control review. The scope included the following areas:

- 1. Capital Assets and Inventory Control
- 2. Request for Proposals (RFP) Process
- 3. Advanced Life Support (ALS) Controlled Medications Accountability

Review of Internal Controls on Purchasing/Procurement:

LSL has completed their test work and compiled a report of the observations noted during their review. The results of the audit confirmed that the Authority has strong controls and transparency in the RFP process. Included in the report are recommendations by the auditors to further enhance the process based on their observations. LSL submitted the report to OCFA management for inclusion of the appropriate responses to the recommendations. A copy of the report, along with OCFA's management responses, is included as an attachment to this staff report. All suggestions for RFP process improvements stated in the Management's Responses of the Independent Auditors' Report of Internal Controls will be implemented by staff.

Consent Calendar – Agenda Item No. 3 Executive Committee Meeting October 16, 2014 Page 2

Historically, internal control review reports are presented to the Budget and Finance Committee (that also serves as the OCFA audit committee) for discussion and approval. Due to the recent concerns raised by members of the public and the media regarding public sector procurement practices, staff felt it was important to also present this report to the Executive Committee which is responsible for approving all purchases and contracts (except public works) that exceed \$100,000 aggregate as modified in the OCFA Roles/Responsibilities/Authorities matrix effective July 1, 2014.

Impact to Cities/County: Not Applicable

Fiscal Impact: None

Independent Auditor (Lance, Soll & Lunghard, LLP) Contact for Further Information: Bryan Gruber, CPA bryan.gruber@lslcpas.com (714) 672-0022

<u>Staff Contact for Further Information:</u> Jim Ruane, Finance Manager/Auditor Business Services Department jimruane@ocfa.org (714) 573-6304

<u>Attachment:</u> Agreed-Upon Procedures Review on the RFP process with OCFA Management Responses

ORANGE COUNTY FIRE AUTHORITY

Independent Accountants' Report on Applying Agreed-Upon Procedures on the Request for Proposal Process

August 25, 2014



David E. Hale, CPA, CFP
 Donald G. Slater, CPA
 Richard K. Kikuchi, CPA
 Susan F. Matz, CPA
 Brvan S. Gruber, CPA

INDEPENDENT ACCOUNTANTS' REPORT ON APPLYING AGREED-UPON PROCEDURES

Jim Ruane, Finance Manager / Auditor Orange County Fire Authority Irvine, California

We have performed the procedures enumerated in the sections below, which were agreed to by the Orange County Fire Authority, solely to assist you with respects to the Request for Proposal process of the Orange County Fire Authority's Purchasing Department. The agreed-upon period, in which was examined, was from January 1, 2011 to August 22, 2014. Orange County Fire Authority's management is responsible for the policies and procedures of the Request for Proposal process in the Purchasing Department. This agreed-upon procedures engagement was conducted in accordance with attestation standards established by the American Institute of Certified Public Accountants. The sufficiency of the procedures is solely the responsibility of Orange County Fire Authority. Consequently, we make no representations regarding the sufficiency of the procedures described below either for the purpose for which this report has been requested or for any other purpose.

OVERALL RESULTS

We would like to commend Orange County Fire Authority in taking the necessary steps in ensuring that the dynamics of its Request for Proposal process is robust and comprehensive and that address key weaknesses. We were able to observe that the Authority has strong controls and processes, in which information was readily available for us. As part of our review, we obtained an understanding of the Authority's policies and procedures, interviewed personnel, sampled RFP's, sampled Sole Source requisitions, and sampled Purchase Orders. The sample included four Requests for Proposals, one Bid, two Sole Source Acquisitions, and twenty-five Purchase Orders. Overall, the results of our test work confirmed that the Authority has strong controls and processes. The Authority always solicited its RFP's and bids on Planet Bids, which is a transparent and accessible portal for requisition of goods and services. The Authority always allowed sufficient time for vendors to bid on Planet Bids to provide open and fair procurement practices. However, the results of our procedures and sample did identify certain areas of improvement that merit bringing attention to the Authority. Below are observations we had based on our test work and our recommendations as a result.

REQUEST FOR PROPOSAL

1. We obtained copies of policies and procedures and conducted interviews with personnel surrounding the RFP and Bidding process, in order to gain an understanding of OCFA processes and controls.

Policy and Procedures

Observation 1(a): In our interviews and inquiry of OCFA employees to obtain an understanding of the procedures, it is noted that the Authority does not have formal established and adopted Request for Proposal policies and procedures.



- **Evaluation:** The Authority has unofficial policies and procedures relating to the Request for Proposal process. Having a formal and adopted set of Policies and Procedures provides a framework to support any public scrutiny regarding the process. It also provides continuity within the Authority amongst the departments. The formal policies and procedures should include a section devoted to the bid Appeal Process to define the process. This would further deter any confusion amongst the vendors who desire to pursue the Appeal Process.
- **Best Practice:** We recommend that the Authority adopt a formal set of Policies and Procedures in regards to the Request for Proposal process.
- Authority's Response: We agree with the auditor's recommendation to adopt a formal set policies and procedures specific to the Request for Proposal (RFP) process. As recommended in the Procurement audit performed September 17, 2013, staff is working on the development of a more comprehensive Purchasing Ordinance based on the Model Procurement Code. Once the Ordinance is finalized and adopted, staff will create Policies and Procedures specific to the RFP process, which complement and comply with the revised Purchasing Ordinance.
- **Observation 1(b):** In our interviews and inquiry of OCFA employees to obtain an understanding of the procedures, it is noted the Departments outside of the Purchasing Section lack a certain understanding of the Request for Proposal process due to changing requirements and processes.
- **Evaluation:** The Authority is changing its requirements and dollar threshold amounts in order to improve its Request for Proposal and Purchasing processes to best practices. The changes should be communicated to the individual departments to establish continuity between the departments and the Purchasing department. This would promote a best practice environment in order to achieve optimal requisition performance and putting taxpayer dollars to its best use.
- **Best Practice:** We recommend the Authority to create and implement a training program to promote continuity between the departments. This will enable the Authority to establish a line of communication between the departments and provide best practice guideline set forth by the Authority.
- Authority's Response: Management agrees with the auditor's recommendation. Staff has created, scheduled, and begun training with the departments to address the recent changes in the Roles and Responsibilities effective July 1, 2014. Additional Business Services training relating to purchasing and finance procedures is being finalized and will be provided to the departments in an effort to educate them on all Business Services processes.



- 2. We selected a sample of Sole Source acquisitions to determine validity of the acquisitions by reviewing the request memo's for proper authorization from the Fire Chief and Purchasing, as well as the reasoning as to why the Sole Source purchase was needed.
 - **Observation 2(a):** In our interviews and inquiry of OCFA employees to obtain an understanding of the procedures and sampling of Sole Source acquisitions, it was determined, that the Sole Source acquisitions memo is insufficient in detail and did not provide reasoning for the services as a Sole Source acquisition.
 - **Evaluation:** The Authority has Sole Source acquisitions where they feel materials, equipment or services are available from only one known supplier as the result of unique performance capabilities, manufacturing process, compatibility requirement, or mark conditions. Due to the nature of the Authority, it will inherently have unique items to purchase but it is in the best interest of the Authority to provide a fully transparent acquisition process. The Authority has the departments prepare a Memo explaining the reasoning for the Sole Source acquisition over \$50,000 is required to be approve them up to \$50,000. Any acquisition over \$50,000 is required to be approved by the Executive Committee. The departments determine if it's a Sole Source Acquisition. [Note: The Sole Source threshold for approval by the Fire Chief was reduced from \$50,000 to \$25,000 to be effective July 1, 2014, after the period of time under review.]
 - **Best Practice:** We recommend the Authority create a uniform Sole Source Acquisition form. The form would provide greater detail of the Sole Source acquisition describing the process and due diligence put forth by the requestors and approvers of the Sole Source.
 - Authority's Response: We agree with the auditor's recommendation. Staff is in the process of finalizing a sole source request form that will reflect the changes effective July 1, 2014, requiring all sole source requests over \$25,000 be approved by the Executive Committee.
- 3. We gained an understanding of the Authority's processes to ensure that RFP and Invitations to bid are transparent and easily accessible to the public.
 - **Observation 3(a):** Upon inspection of the Authority website, it was determined the access to Planet Bids is not clearly indicated on the Purchasing home page.
 - **Evaluation:** The Authority has a Purchasing webpage which provides great information for prospective vendors who desire to do business with the Authority but the webpage lacks apparent indication on where the potential opportunities are located.
 - **Best Practice:** We recommend the Authority engineer their Purchasing website to allow potential vendors the most transparent Request for Proposal process possible. This would promote a clear and open process and could possibly solicit new vendors not previously aware of the opportunities.



- Authority's Response: We agree with the auditor's recommendation. Staff has submitted a request to the Information Technology department for an update to the OCFA website that will provide additional options for vendors to reach bidding opportunities. The changes have been implemented, effective July 31, 2014.
- **Observation 3(b):** In our interviews and inquiry of OCFA employees to obtain an understanding of the procedures and sampling of Request for Proposal, it was determined; the Authority has the capability to perform the evaluation process electronically on Planet Bids.
- **Evaluation:** The Request for Proposal evaluation process can require copious amounts of paper by printing the bids for each evaluator. In efforts to promote green procurement processes, the Authority should make it mandatory for bids that are submitted electronically to be evaluated in the same fashion.
- **Best Practice:** As a best practice, it is noted that Green Procurement is a leading topic and practice in today's work environment. We recommend the Authority to implement best practices in regards to Green Procurement and to implement an Environmentally Preferable Purchasing Policy.
- Authority's Response: We agree with the auditor's assessment. Staff has utilized SharePoint technology in the evaluation process of many RFPs since March 2013. This year staff will be implementing the evaluation module through the online bid software once testing and training is completed.
- 4. We selected a sample of RFP's to gain an understanding of the Authority's RFP evaluation process and identify any process improvement.
 - **Observation 4(a):** In our interviews and inquiry of OCFA employees to obtain an understanding of the procedures and sampling of Request for Proposal, it was determined; the Authority is responsible for obtaining, filing and updating insurance policies from the chosen vendors.
 - **Evaluation:** As part of the Request for Proposal process, the Authority is required to obtain insurance policies from the chosen vendors. Due to the large amount of vendors contracted with the Authority, this is an arduous task in filing and maintaining up to date insurance policies.
 - **Best Practice:** We recommend the Authority consider contracting with a third party vendor to act a custodian for the insurance policies for contracted vendors.
 - Authority's Response: We agree with the auditor's assessment and will work with OCFA's Risk Management Department to research potential vendors.



- 5. We obtained the Statement of Economic Interest (Form 700) from July 1, 2011 through June 30, 2014 for all OCFA Board Members and key OCFA Management personnel. Based on the information provided on the form, we cross-referenced any related party disclosures that were included on the form to the OCFA's vendor file (listing of OCFA vendors) and purchase order lists for the period of July 1, 2011 through August 22, 2014. For related party disclosures that were identified through the cross-referencing process, we reviewed the vendor files to ensure that the contracts were properly bid and awarded through the OCFA RFP process, a conflict of interest form was completed and signed by each proposal review panel member; and the form was reviewed by the Purchasing staff responsible for the proposal.
 - **Observation 5:** Based on the procedure performed above, we did not identify any related party transactions that existed between OCFA, OCFA Key Management personnel and OCFA Board members.
 - **Evaluation:** All related party transactions should be properly documented, monitored and disclosed to the public in documents such as the Annual Financial Reports.
 - **Best Practice:** We recommend that OCFA monitor related party transactions and 700 forms of key personnel on a periodic basis.

Authority's Response: We agree with the auditor's recommendation. We will monitor related party transactions and 700 forms of key personnel on a periodic basis.

We were not engaged to, and did not; conduct an audit, the objective of which would be the expression of an opinion on the internal controls of Orange County Fire Authority related to the Request for Proposal process. Accordingly, we do not express such an opinion. Had we performed additional procedures, other matters might have come to our attention that would have been reported to you.

This report is intended solely for the information and use of Orange County Fire Authority and is not intended to be, and should not be, used by anyone other than the specified party.

Lance, Soll & Lunghard, LLP

Brea, California August 25, 2014

CONSENT CALENDAR - AGENDA ITEM NO. 4 EXECUTIVE COMMITTEE MEETING October 16, 2014

TO: Executive Committee, Orange County Fire Authority

FROM: Lori Zeller, Assistant Chief Business Services Department

SUBJECT: Blanket Order Contract Increase and Renewal – Toner Cartridges

Summary:

Due to the changes in the Roles and Responsibilities Matrix effective July 1, 2014, this agenda item seeks approval of a blanket order contract increase and renewal with Staples Technology for a not to exceed amount of \$125,000.

Recommended Action:

Approve and authorize the Purchasing Manager to extend the Staples Technology blanket order contract (B01377) for up to two additional years for a not to exceed amount of \$125,000 annually.

Background:

Following a bid process in 2011 for the purchase of toner cartridges, a blanket order contract was issued to Staples Tehcnology, the lowest responsive responsible bidder. The initial blanket order contract was issued for a one year contract for \$100,000 with the option of four one-year renewals. The Service Center budget provides funding for the purchase of printer toner for the entire organization. Staff is requesting an increase of \$25,000 to the initial blanket order contract to cover anticipated toner needs, due to hardware changes throughout the organization and the increased requests for Geographic Information System mapping projects. It is anticipated that this demand will be sustained for the remaining two optional years of this pricing contract. The pricing provided by Staples Technology for Hewlett Packard original equipment manufacturer toner cartridges includes a 36% discount off list price for laser cartridges and a 24% discount off inkjet cartridges.

Impact to Cities/County: Not Applicable.

<u>Fiscal Impact</u>: Sufficient funds are authorized in the FY 2014-15 Budget.

<u>Staff Contact for Further Information</u>: Debbie Casper,Purchasing and Materials Manager Business Services Department <u>debbiecasper@ocfa.org</u> (714) 573-6641

Attachments: None.

CONSENT CALENDAR - AGENDA ITEM NO. 5 EXECUTIVE COMMITTEE MEETING October 16, 2014

TO: Executive Committee, Orange County Fire Authority

FROM: Brian Stephens, Assistant Chief Support Services Department

SUBJECT: Purchase Order Increase - Printing Services

Summary:

This agenda item seeks approval for a purchase order (PO) increase greater than 15% as required by the Roles and Responsibilities Matrix.

Recommended Action:

Approve and authorize the Purchasing Manager to increase P0008460 to Pioneer Business Forms, Inc. to \$4,767.12 for printing of the radio channel guide books.

Background:

Earilier this year, three informal quotes were requested from vendors to print radio channel guide books, which are used for emergency reference materials for interoperable communications, failure modes, and frequency identification used state-wide by multiple agencies. Based on the quotations, a PO in the amount of \$3,526.21 was issued to Pioneer Business Forms, Inc., the company providing the lowest quote.

Due to changes required to the guidebooks being more significant than originally anticipated, the cost of the services exceeded the original PO amount, and therefore, an increase is requested.

Impact to Cities/County: Not Applicable.

<u>Fiscal Impact</u>: Funding is available in the FY 2014/15 Budget, General Fund 121.

<u>Staff Contact for Further Information</u>: David Paschke, Senior Communications Supervisor Support Services Department <u>davidpaschke@ocfa.org</u> (714) 573-6552

Attachments: None

CONSENT CALENDAR - AGENDA ITEM NO. 6 EXECUTIVE COMMITTEE MEETING October 16, 2014

TO: Executive Committee, Orange County Fire Authority

FROM: Brian Stephens, Assistant Chief Support Services Department

SUBJECT: Blanket Order Renewals – Orange County Fire Incident Reporting System, Fire/EMS/CAD Analysis and Planning Software, Web Conferencing and Training Services, Pager Repairs, and Audio/Visual Equipment Rental

Summary:

Due to the changes in the Roles and Responsibilities Matrix effective July 1, 2014, this agenda item seeks approval to renew and adjust sole source Blanket Orders for the Orange County Fire Incident Reporting System (OCFIRS), the Fire/EMS/CAD Analysis and planning software, and preferred vendor renewals for Web Conferencing and Training services, Pager repairs, and Audio/Visual (A/V) equipment rental.

Recommended Action:

Approve and authorize the Purchasing Manager to renew and adjust Blanket Orders for sole source vendors ZOLL Data Systems, Inc., and Deccan International, and for preferred vendors Citrix Online, Leavitt Communications, and GMF Sound.

Background:

For each of the following providers, service can only be provided by that company, and therefore is in compliance with sole source requirements of the OCFA Purchasing Ordinance. Contract dates and values are on included on the attachment and information regarding the purposed of each contact is listed below.

ZOLL Data Systems, Inc. – Orange County Fire Incident Reporting System (OCFIRS) software maintenance agreement

OCFIRS is the system used by OCFA emergency personnel for emergency incident reporting. This system will be replaced by the future RMS system that is part of the Public Safety Systems Replacement Project.

Deccan International – Fire/EMS/CAD Analysis annual software licensing and maintenance agreement

The OCFA Strategic Services Section uses Deccan International's software products to analyze OCFA emergency response performance, determining optimum locations for new Fire Stations and emergency apparatus, and for "What if?" questions regarding future deployment scenarios of OCFA resources.

Consent Calendar – Agenda Item No. 6 Executive Committee Meeting October 16, 2014 Page 2

Citrix Online – *GoToMeeting and web-based training*

The OCFA uses GoToMeeting web-hosting licenses for online meetings and training for OCFA employees. Citrix Online may be replaced by other web-based meeting and training services when the RFP process to replace the Board and Training Rooms Audio/Video (A/V) systems and capabilities is completed.

Leavitt Communications – Repairs for non-warranty OCFA 900MHz pagers

The OCFA uses 900MHz pagers to alert personnel to respond to emergency incidents. Leavitt Communications repairs the OCFA 900MHz pagers not covered under warranty. Staff is researching other paging solutions as the current paging system that is hosted by the Orange County Sheriff's Communications and Technology Department is reaching its end of life. Staff will bid-out the repair contract for pagers when the current paging system is replaced.

GMF Sound –*A/V equipment rental*

The OCFA is currently renting core system equipment from GMF Sound to keep existing Board Room A/V equipment (microphones, amplifiers, mixers, speakers, video camera) functioning until the system is replaced. Staff is in the process of writing the RFP to replace the Board and Training Rooms' A/V equipment and upgrade the systems capabilities. Due to other urgent projects impacting staff resources, it is taking longer than anticipated to write the RFP and it requires that the current equipment rental purchase be renewed and the amount increased in order to keep the Board Room A/V equipment functioning. The equipment rental cost is \$2,120 per month.

Impact to Cities/County: Not Applicable.

Fiscal Impact:

The requested renewals have been anticipated and are available in the FY 2014/15 Budget, General Fund 121 and CIP Fund 124.

<u>Staff Contact for Further Information</u>: Joel Brodowski, Information Technology Manager Support Services Department joelbrodowski@ocfa.org (714) 573-6421

<u>Attachment:</u> Schedule of Blanket Orders and Purchase Orders Proposed for Renewal

Orange County Fire Authority Blanket and Purchase Order Contracts – Information Technology Services & Supplies Proposed Renewals and Adjustments

Vendors & Blanket Orders	Contract End Dates for Annual Renewal Options	Original BO Amount	Proposed Adjustment	New Annual Total
ZOLL Data Systems, Inc.				
OCFIRS Software Maintenance & Support BO1012-8	10/31/2014	80,000.00	-16,000.00	64,000.00
Deccan International				
Annual Maintenance "CAD Analyst" and "ADAM", programs for Fire/EMS analysis and strategic planning	10/31/2014	47,660.00	-860.00	46,800.00
BO1147-5	10/01/2011	17,000.00	000.00	10,000.00
Citrix Online / GoToMeeting GoToMeeting – 22 user; GoToTraining – 5 user; GoToWebinar - 2 user				
software license fees BO1043-7	10/31/2014	12,516.00	1,176.00	13,692.00
Leavitt Communications				
Repair and maintenance for non-warranty pagers	10/31/2014	10,000.00	0.00	10,000.00
BO1316-3		,		,
GMF Sound				
Rental of core Audio/Visual Systems components PO 008484 issued June 26, 2014	10/31/2014	10,000.00	10,000.00	20,000.00

If approved, IT staff will utilize the additional time to prepare specifications and coordinate with purchasing staff for issuance of new solicitations.

CONSENT CALENDAR - AGENDA ITEM NO. 7 EXECUTIVE COMMITTEE MEETING October 16, 2014

TO: Executive Committee, Orange County Fire Authority

FROM: Brian Stephens, Assistant Chief Support Services Department

SUBJECT: Award of Contract for Request for Proposal No. MD1935 – Communication Equipment Installation Services

Summary:

This agenda item is submitted for the approval of a three year blanket order contract for communications equipment installation services to 911 Vehicle, the top ranked firm in the Request for Proposal (RFP) process, in the amount of \$959,300 for three years.

Recommended Actions:

- 1. Approve and authorize the Purchasing Manager to establish a Blanket Order contract with 911 Vehicle for a three year contract period for a not to exceed amount of \$959,300.
- 2. At the beginning of year two and three, authorize the Purchasing Manager to increase the contract for up to 2% of the remaining contract balance, not to exceed the Consumer Price Index.

Background:

The Information Technology Section (IT), Communication Services Unit is responsible for the installation and maintenance of all mobile radio and computer equipment installed in the fleet, and for power management for that equipment. The OCFA has an ongoing replacement plan for its fleet of vehicles. As vehicles and apparatus are purchased, communications equipment must be installed. Additionally, as technology changes, equipment needs to be replaced or upgraded. This solicitation was issued as a routine process to replace the prior blanket order contracts established five years ago. The annual usage of this service contract will vary due to vehicle/apparatus replacement plans and vehicle delivery schedules. The contract amount requested is based on the new vehicle installation CIP budget in fiscal years 14/15, 15/16, and 16/17.

RFP Preparation

On June 25, 2014, an RFP was issued to solicit proposals from firms that provide communications equipment installation services; 653 firms were notified. A mandatory preproposal meeting was held at the Regional Fire Operations and Training Center on July 10, 2014; seven firms attended. The proposal due date was August 7, 2014, and three proposals were received. A committee consisting of Fleet and Communications staff reviewed the proposals and determined that bid pricing was incomplete and inconsistent. Consent Calendar - Agenda Item No. 7 Executive Committees Meeting October 16, 2014 Page 2

Negotiations & Results

The evaluation committee recommended entering into concurrent negotiations with all three firms; 911 Vehicle, Emergency Vehicle Group, Inc., and Johnson Equipment to include a request for additional clarifications on the components for each class/vehicle type. Purchasing staff conducted negotiations with all three firms. The requests for best and final offers (BAFOs) with clarifications were sent to all three vendors. 911 Vehicle was the only firm that submitted the BAFO by the due date and time. While the other two vendors did submit BAFOs neither vendor provided them by the required deadline, and even when all three BAFOs were reviewed, 911 Vehicle offered the best pricing in its submittal. See Attachment for evaluation criteria, scoring and pricing comparisons.

The Purchasing and Materials Manager confirms that the proposal and evaluation process was conducted in accordance with the OCFA's Purchasing Ordinance and all applicable rules and regulations. Based upon the evaluation committee's recommendation, staff is recommending contract award to 911 Vehicle.

Impact on Cities/County: Not Applicable.

<u>Fiscal Impact:</u> Funds for this contract are included in the FY 2014/15, 2015/16 and 2016/17 CIP budget.

<u>Staff Contacts for Further Information</u>: Kathy Ballantyne, Assistant Information Technology Manager Support Services Department <u>kathyballantyne@ocfa.org</u> (714) 573-6422

Debbie Casper, Purchasing Manager Business Services Department <u>debbiecasper@ocfa.org</u> (714) 573-6641

<u>Attachment:</u> RFP MD1935 Communication Equipment Installation Services Evaluation Results

	EVG			JOHNSON			911 VEHICLE		
Cost Proposal	\$972,629			\$525,333			\$496,569		
Evaluators	1	2	3	1	2	3	1	2	3
A. Method of Approach (55)	53	45	46	52	45	48	53	50	52
B. Qual. & Experience (5)	5	5	4	5	5	5	5	5	5
C. Comm. & Resources (10)	8	8	8	9	8	9	9	7	10
D. Value-Added (5)	4	4	4	4	3	4	5	4	5
E. Proposed Costs (25)	12.75	12.75	12.75	23.75	23.75	23.75	25	25	25
Sum of Proposal Scores	82.75	74.75	74.75	93.75	84.75	89.75	97	91	97
Ranking	3	3	3	2	2	2	1	1	1
Sum Ranking		9			6			3	

ORANGE COUNTY FIRE AUTHORITY MD1935 - Communication Installation Services

Revised Scores with Updated Pricing from BAFO

	911 VEHICLE					
Cost Proposal (BAFO)	\$549,908.40					
Evaluators	1	2	3			
A. Method of Approach (55)	53	50	52			
B. Qual. & Experience (5)	5	5	5			
C. Comm. & Resources (10)	9	7	10			
D. Value-Added (5)	5	4	5			
E. Proposed Costs (25)*	25	25	25			
Sum of Proposal Scores	97	91	97			
Ranking	1	1	1			
BAFO Sum of Ranking		3				

*Increase due to clarifications of components during BAFO

*Adjusted to reflect change in BAFO pricing ***Cost proposal

CONSENT CALENDAR – AGENDA ITEM NO. 8 EXECUTIVE COMMITTEE MEETING October 16, 2014

- TO: Executive Committee, Orange County Fire Authority
- FROM: Brian Stephens, Assistant Chief Support Services Department

SUBJECT:Approval to Issue Payment for the Orange County Fire Authority's 2014/15Portion of the Partnership Costs for the 800MHz Countywide Coordinated
Communications System (CCCS) Next Generation Upgrade Project

Summary:

This item is submitted to approve payment to the County of Orange Treasurer–Tax Collector for the Orange County Fire Authority's 2014/15 portion of the Partnership costs for the 800MHz CCCS Next Generation upgrade project.

Recommended Action:

Approve and authorize the Purchasing Manager to issue a Purchase Order to the County of Orange Treasurer–Tax Collector for the amount not to exceed \$261,014 for the 2014/15 payment of OCFA's portion of Partnership costs of the 800MHz CCCS Next Generation upgrade project.

Background:

On January 23, 2014, OCFA signed a Letter of Agreement from the Orange County Sheriff-Coroner Department (OCSD), which was the official concurrence to fund the FY14/15 portion of the 5-year 800MHz CCCS Next Generation upgrade project, and to authorize the OCSD's Communications and Technology Division to proceed accordingly.

OCFA's total cost of the project is divided between its Partnership costs of \$7,528,294 (Items 1, 2, 3, and 5 in the table below), and Subscriber costs of \$9,476,650 (Items 4, 6, and 7 in table below). OCFA's 5-year Partnership *and* Subscriber total cost of the project is \$17,004,944.

<u>Item</u>	<u>Fiscal</u> <u>year</u>	Description of 800MHz CCCS Upgrade Costs	<u>Estimate</u>
1	2014/15	OCFA Portion of <i>Shared Partnership Costs</i> - Northwest & Southwest Cells	\$ 261,014.00
2	2015/16	OCFA Portion of Shared Partnership Costs - North & Laguna Cells	\$ 429,005.00
3	2016/17	OCFA Portion of Shared Partnership Costs - South & Countywide Cells	\$ 1,122,080.00
4	2016/17	OCFA Costs - Purchase 902 new P25 Compatible 800MHz radios to replace obsolete radios	\$ 5,412,000.00
5	2017/18	OCFA Portion of Shared Partnership Costs - Remaining Backbone	\$ 5,716,195.00
6	2017/18	OCFA Costs - Upgrade costs for 991 P25 Compatible 800MHz radios	\$ 1,139,650.00
7	2018/19	OCFA Costs - Purchase 18 new Dispatch Consoles	\$ 2,925,000.00
		Estimated OCFA Total project cost	\$ 17,004,944.00

Consent Calendar – Agenda Item No. 8 Executive Committee Meeting October 16, 2014 Page 2

Impact to Cities/County: Not Applicable.

Fiscal Impact:

The requested costs have been anticipated and are available in Fund 124 in the FY 2014/15 Budget, and future year costs have been included in the Five-year Plan Capital Improvement Program.

<u>Staff Contact for Further Information:</u> Joel Brodowski, Information Technology Manager Support Services Department <u>joelbrodowski@ocfa.org</u> (714) 573-6421

Attachments:

- 1. City Manager's Association Meeting dated January 8, 2014, CCCS Next Generation project description
- 2. Letter of Agreement dated January 23, 2014.
- 3. 800 MHz CCCS Next Generation Budget Estimates All Agencies Summary

CCCS Next Generation

ORANGE 800 MHZ OUNT CCCS GENERATION

	AND TRUE	
â	VEV	à
ĩ.	1001	1
	The second	

OCSD/Communications & Technology 840 N. Eckhoff St. Suite 104 Orange, CA 92868-1021

Background and the Road Ahead

- Current system expected end of life = 2015
- Equipment becoming obsolete and unsustainable
- Complete system & subscriber replacement originally estimated to be \$250,000,000
- Partnership deemed this unattainable due to high cost
- New approach = replace obsolete equipment in strategic phases culminating in P25 upgrade

Backbone System Life Extension

- System Upgrade Agreement (SUA) 7.13 completed November 14, 2013
- Systematically replace end of life Quantar base radios with GTR-8000 base radios that will operate on current system and are upgradable to operate on a future P25 system
 - ▶ FY 15/16—Northwest & Southwest Cell Quantar replacement
 - ► FY 16/17—North & Laguna Cell Quantar replacement
 - ▶ FY 17/18—Countywide & South Cell Quantar replacement
- Upgrade/replace remaining backbone equipment to P25 compliance

Subscriber Radios

- Older radios are not P25 capable and are not upgradable (ie...Spectra mobile, XTS-3000 portable)
- 75% of radios in use today are still original radios which are obsolete and not upgradable to P25
- Newer radios can be software upgraded to P25 compliance at a cost of up to \$1150/radio.
- Recommend agencies wait until FY 16/17 to purchase replacement radios in an Orange County bulk purchase
 - Possible bulk purchase discount
 - Assure purchasing the latest model of radio & software
- All law hot-red radios will need to be replaced prior to 2018
 - Current hot-red radios are obsolete
 - Motorola is working on new replacement hot-red radio package which is expected to be available in FY 14/15

Law Dispatch Consoles

- Law dispatch consoles will need replacing prior to P25 upgrade to maintain dispatch console priority
 - Motorola has provided each law agency with a quote for console replacement
 - Quote does not include control stations or logging recorders
 - Motorola can only do 3 6 dispatch center upgrades in a year
- All non-law dispatch consoles will function on P25 system but will be obsolete in 2018 and will eventually need replacement

Motorola MCC 7500 **Dispatch Console**









Spectra mobile



Spectra Control Station





Quantar Base Radio



GTR-8000 **Base Radio**

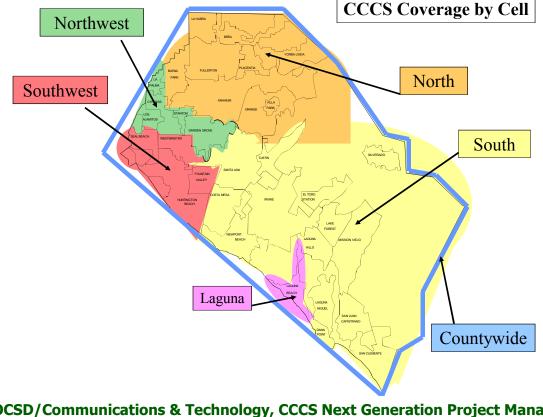
Attachment 1





800 MHz CCCS Next Generation Planning Timeline

FY 13/14	FY 14/15	FY 15/16	FY 16/17	FY 17/18	FY 18/19		
System Planning							
	Agencies upgrade la	w dispatch consoles (3 - 6	agencies per year)				
Agencies replace nor	n-P25 radios as needed t	to maintain fleet	Bulk purchase of remaining non-P25 radios				
Install SUA 7.13	Install SUA 7.14						
	Collect funds/purch Base Radio (BR) repl	ase equipment for backbo acement	ne enhancements –	Collect funds for P2	t funds for P25 Upgrade		
		Purchase Annual SMA	Purchase Annual SMA	Purchase Annual SMA	Purchase Annual SMA		
	Purchase BRs for NW & SW	Install BRs for NW & SW					
		Purchase BRs for Lag & North	Install BRs for Lag & North				
			Purchase BRs for South & CW	Install BRs for South & CW			
				Develop P25 templ	ates		
					Implement P25 upgrade		
SUA = System Upgra Lag = Laguna Cell	de Agreement	BR = Base Radio CW = Countywide Cell	NW = Northwest C SMA = Software M	ell SW = Sout aintenance Agreeme	hwest Cell nt		
				verage by Cel	1		



OCSD/Communications & Technology, CCCS Next Generation Project Manager Marten Miller—(714) 704-7917 Marten.Miller@comm.ocgov.com



SHERIFF-CORONER DEPARTMENT COUNTY OF ORANGE CALIFORNIA



800 MHz Countywide Coordinated Communications System Governance Committee

CHAIR, Matt Fertal, City Manager, City of Garden Grove Irma Hernandez, Deputy City Manager, City of Orange Mahesh Patel, Chief Information Officer, County Executive Office Brian Wayt, Senior Director, Sheriff-Coroner Department Paul Emery, Assistant City Manager, City of Anaheim Ignacio Ochoa, Interim Public Works Director, OC Public Works John Pietig, City of Laguna Beach Brian Wayt, Senior Director, Sheriff-Coroner Department

Letter of Agreement to proceed with 800 MHz CCCS Next Generation Project

This letter is a follow-up to the January 2014 Orange County City Manager Association meeting in which OCSD/Communications & Technology Division presented information regarding the plan to extend the life of the aging 800 MHz Countywide Coordinated Communications System (CCCS). This information was also presented to each City in personal meetings arranged by OCSD/Communications & Technology during the last quarter of 2013. Key points of this plan are as follows:

- Backbone Equipment Replace end of life Quantar radios with new GTR-8000 radios over three fiscal years culminating in the final upgrade to a P25 system in 2018. (Partnership funded)
- Subscriber Equipment Each city will replace obsolete portable and mobile radios and upgrade those that are capable of
 upgrade prior to P25 upgrade in 2018. (City funded)
- Dispatch Consoles Cities with law enforcement dispatch consoles will need to replace these consoles prior to P25 upgrade in 2018 in order to maintain console priority feature. (City funded)

As discussed in the January 2014 City Manager Association meeting, we are at the point where we need official concurrence from each City, Participating Agency and the County, regarding this plan and each City's commitment to provide the necessary funding to proceed. We are specifically asking for each City to sign and return this letter agreeing to provide the funding needed in FY 14/15 to move forward with the replacement of Quantar base radios for the Northwest and Southwest radio cells. The required funding amount for FY 14/15 is identified in the 800 MHz CCCS Next Generation – Budget Estimates document provide at the January meeting and included with this letter.

The success of this plan will require the participation of all 34 Cities as well as the County and our Participating Agencies. Your signature on this letter will signify your City's agreement to provide the funding for the FY 14/15 portion of the plan and will authorize OCSD/Communications & Technology to proceed accordingly. We will provide an update at the January 2015 Orange County City Manager Association meeting and will follow that meeting with a request for another Letter of Agreement for the FY 15/16 dollar amount. Please direct any questions to 800 MHz CCCS Next Generation Project Manager Marten Miller at (714) 704-7917, e-mail <u>marten.miller@comm.ocgov.com</u> or OCSD/Communications & Technology Director Robert Stoffel at (714) 704-7919, e-mail <u>robert.stoffel@comm.ocgov.com</u>.

Respectfully

Matthew factal

Matt Fertal City Manager, City of Garden Grove Chair, 800 MHz, CCCS Governance Committee

Keith Richter, Fire Chief, Orange County Fire Authority

Please sign and return this letter by January 20, 2014 to: Robert Stoffel, OCSD/Communications & Technology Director, 840 N. Eckhoff St., Suite 104, Orange, CA 92868-1021



				ESTIMATED COST						
	FY 14-15 Radio Counts			City/Age	City/Agency Cost		Partnership Cost			
CITY/AGENCY	Upgrade (P25 Capable With Software Upgrade)	Replace (Upgrade To P25 Not Possible)	Total	Console Equipment	Radio Equipment*	FY 14-15 Northwest & Southwest Cells	FY 15-16 North & Laguna Cells	FY 16-17 South & Countywide Cells	FY 17-18+ Remaining Backbone (Estimated)	TOTAL
1. ALISO VIEJO	11	21	32	\$-	\$ 138,650	\$ 4,412		\$ 18,968	\$ 96,629	\$ 265,911
2. ANAHEIM	833	952	1,785	1,439,408	6,669,950	246,123	404,529	1,058,062	5,390,073	15,208,146
3. BREA	61	310	371	589,216	1,930,150	51,155	84,079	219,911	1,120,290	3,994,800
4. BUENA PARK	76	269	345	518,003	1,701,400	47,570	78,186	204,499	1,041,779	3,591,438
5. COSTA MESA	97	523	620	618,503	3,249,550	85,488	140,509	367,506	1,872,182	6,333,739
6. CYPRESS	24	170	194	0	1,047,600	26,749	43,966	114,994	585,812	1,819,121
7. DANA POINT	15	49	64	0	311,250	8,825	14,504	37,936	193,258	565,772
8. FOUNTAIN VALLEY	40	206	246	402,991	1,282,000	33,919	55,750	145,817	742,834	2,663,311
9. FULLERTON	123	510	633	455,833	3,201,450	87,281	143,455	375,212	1,911,438	6,174,669
10. GARDEN GROVE	110 445	474 818	584 1,263	335,673 731,926	2,970,500 5,419,750	80,524	132,350 286,230	346,167 748,646	1,763,475	5,628,689 11,174,515
11. HUNTINGTON BEACH 12. IRVINE	445	502	608	392,918	3,133,900	174,148 83,833	137,789	748,646 360,393	3,813,816 1,835,946	5,944,780
13. LA HABRA	59	196	255	521,440	1,243,850	35,160	57,790	151.152	770,010	2,779,402
14. LA PALMA	31	51	82	151,728	341,650	11,306	18,583	48,606	247,611	819,485
15. LAGUNA BEACH	84	252	336	478,774	1,608,600	46,329	76,147	199,165	1,014,602	3,423,617
16. LAGUNA HILLS	4	42	46	0	256,600	6,343	10,425	27,267	138,904	439,538
17. LAGUNA NIGUEL	5	55	60	0	335,750	8,273	13,598	35,565	181,179	574,365
18. LAGUNA WOODS	2	2	4	0	14,300	552	907	2,371	12,079	30,208
19. LAKE FOREST	21	67	88	0	426,150	12,134	19,943	52,162	265,729	776,118
20. LOS ALAMITOS	15	45	60	0	287,250	8,273	13,598	35,565	181,179	525,865
21. METRONET	37	10	47	1,787,500	102,550	6,481	10,651	27,859	141,923	2,076,965
22. MISSION VIEJO	30	88	118	0	562,500	16,270	26,742	69,945	356,319	1,031,776
23. NEWPORT BEACH	435	398	833	750,486	2,888,250	114,857	188,780	493,762	2,515,367	6,951,503
24. ORANGE	115	551	666	543,647	3,438,250	91,831	150,933	394,773	2,011,086	6,630,520
25. PLACENTIA	30	102	132	375,537	646,500	18,201	29,915	78,243	398,594	1,546,989
26. RANCHO SNTA. MARG.	7	29	36	0	182,050	4,964	8,159	21,339	108,707	325,219
27. SAN CLEMENTE	9	101	110	0	616,350	15,167	24,929	65,203	332,161	1,053,810
28. SAN JUAN CAPISTRANO	6	39	45	0	240,900	6,205	10,198	26,674	135,884	419,861
29. SANTA ANA	219	821	1,040	537,836	5,177,850	143,399	235,692	616,462	3,140,435	9,851,674
30. SEAL BEACH	17	97	114	0	601,550	15,719	25,835	67,574	344,240	1,054,918
31. STANTON	8	62	70	0	381,200	9,652	15,864	41,493	211,375	659,584
32. TUSTIN 33. VILLA PARK	80 0	248 6	328 6	439,333	1,580,000 36,000	45,226 827	74,334 1,360	194,423 3,557	990,445	3,323,760 59,861
33. VILLA PARK 34. WEST-COMM	4	13	17	573,684	82,600	2,344	3,853	3,557 10,077	18,118 51,334	723,892
35. WESTMINSTER	73	284	357	499,655	1,787,950	49,225	80,906	211,612	1,078,015	3,707,363
36. YORBA LINDA	35	62	97		412,250	13,375	21,983	57,497	292,906	798,010
37. OCFA	991	902	1,893	2,925,000	6,551,650	261,014	429,005	1,122,080	5,716,195	17,004,944
38. OCTA	65	39	1,000	0	308,750	14,340	23,569	61,646	314,043	722,349
39. IRVINE VLLY. CLLG. PD	14	0	14	0	16,100	1,930	3,173	8,299	42,275	71,777
40. SANTA ANA UNIF. SD. PD	50	3	53	0	75,500	7,308	12,011	31,416	160,041	286,276
41. SADDLEBACK CLLG. PD	18	0	18	0	20,700	2,482	4,079	10,670	54,354	92,284
42. CEO	1	1	2	0	7,150	276	453	1,186	6,039	15,104
43. DA	0	225	225	0	1,350,000	31,024	50,991	133,369	679,421	2,244,805
44. HCA	179	122	301	1,596,000	937,850	41,503	68,215	178,418	908,914	3,730,900
45. JWA	31	201	232	487,500	1,241,650	31,989	52,577	137,518	700,559	2,651,794
46. OC ANIMAL CONTROL	76	39	115	133,000	321,400	15,857	26,062	68,166	347,260	911,745
47. OC LIFEGUARD	7	46	53	399,000	284,050	7,308	12,011	31,416	160,041	893,826
48. OC PARKS	133	266	399	0	1,748,950	55,016	90,424	236,508	1,204,840	3,335,738
49. OCPW	12	455	467	0	2,743,800	64,392	105,835	276,815	1,410,176	4,601,018
50. OCWR	60	4	64	0	93,000	8,825	14,504	37,936	193,258	347,522
51. PROBATION	123	444	567	325,000	2,805,450	78,180	128,497	336,090	1,712,141	5,385,359
52. SHERIFF	790	1,907	2,697	4,026,208	12,350,500	371,873	611,212	1,598,652	8,143,993	27,102,439
53. SSA	19	0	19	0	21,850	2,620	4,306	11,262	57,373	97,411
TOTAL						\$ 2,608,076		\$ 11,211,905	\$ 57,116,657	
Estimated costs subject	t to final sys	tem design.					\$75,	223,284		
* It is recommended that th	e Partnership o	co-ordinate a	bulk equip	ment purchase i	n FY 16-17.					

CONSENT CALENDAR – AGENDA ITEM NO. 9 EXECUTIVE COMMITTEE MEETING October 16, 2014

TO: Executive Committee, Orange County Fire Authority

FROM: Jeremy Hammond Human Resources Director

SUBJECT: Contract Increase and Extension – Professional Labor Negotiation Services

Summary:

This item is submitted for approval to increase the value and extend the term of the contract for professional labor negotiation services.

Recommended Actions:

- 1. Approve and authorize the Purchasing Manager to increase the value of the Professional Services Agreement with Peter Brown, of Liebert Cassidy Whitmore, by \$100,000 and extend the term through December 31, 2015.
- 2. Direct staff to submit a request to the Board of Directors with the FY 2014/15 Mid-Year Budget Adjustments to increase General Fund (Fund 121) appropriations by \$100,000 for professional labor negotiation services.

Background:

At its December 11, 2013, meeting, the Board of Directors appointed Peter Brown of Liebert Cassidy Whitmore to serve as OCFA's professional labor negotiator. The professional services agreement was approved for an initial total of \$100,000, plus an approved contingency of \$50,000 to be used, if needed, in the event negotiations required more hours of service than initially anticipated. This initial contract value was estimated primarily for negotiations with the Orange County Professional Firefighters Association, Local 3631 (OCPFA), which had a Memorandum of Understanding (MOU) scheduled for expiration on June 30, 2014.

Since December 2013, the Board authorized an extension of OCPFA's MOU through October 31, 2014, to allow more time for completion of negotiations for a successor MOU. In addition, the Board authorized Mr. Brown to initiate negotiations with the Orange County Employees Association (OCEA) for a successor MOU on behalf of the General and Supervisory Unit employees. OCEA's current MOU will expire on December 18, 2014.

From December 2013 through October 2014, Mr. Brown has attended monthly meetings with the OCFA Board of Directors, and numerous planning and strategy meetings with OCFA Executive Management. In addition, he has led approximately 15 negotiation meetings with OCFA, and three meetings with OCEA, most of which were either half-day or full-day meetings. Although current negotiations with both represented groups are progressing well, the Board has provided additional direction to Mr. Brown regarding negotiation activities that they want him to pursue over the following year.

Consent Calendar – Agenda Item No. 9 Executive Committee Meeting October 16, 2014 Page 2

To-date, we have spent \$114,013 against the existing contract value of \$150,000. Staff is requesting to increase the contract value by \$100,000 and to extend the term through December 31, 2015, to provide time and funding for completion of the additional negotiation activities, as directed by the Board.

Impact to Cities/County: Not Applicable.

Fiscal Impact:

The proposed increase in the contract value was not anticipated in the FY 2014/15 Budget; therefore, a budget adjustment is required to fund this contract. The budget adjustment will be requested with the mid-year adjustments that will be submitted to the Board of Directors in March 2015.

<u>Staff Contact for Further Information</u>: Jeremy Hammond, Human Resources Director <u>jeremyhammond@ocfa.org</u> (714) 573-6018

Attachment:

Original Professional Services Agreement (On file in the office of the Clerk and available upon request.)